

Notice is given that an ordinary meeting of the Corporate Services Committee will be held on:

Date: Thursday 16 August 2012

Time: 9.30 am

Meeting Room: Tasman Council Chamber

Venue: 189 Queen Street

Richmond

Corporate Services Committee AGENDA

MEMBERSHIP

Chairperson Cr T B King **Deputy Chairperson** Cr G A Glover

Members Mayor R G Kempthorne Cr J L Inglis

Cr M L Bouillir Cr C M Maling
Cr S G Bryant Cr Z S Mirfin
Cr B F Dowler Cr J L Edgar Cr B W Ensor Cr E J Wilkins

(Quorum 2 members)

Contact Telephone: 03 543 8453 Email:valerie.gribble@tasman.govt.nz

Website: www.tasman.govt.nz

AGENDA

- 1 OPENING, WELCOME
- 2 APOLOGIES AND LEAVE OF ABSENCE Recommendation THAT apologies be accepted.
- 3 PUBLIC FORUM
- 4 DECLARATIONS OF INTEREST
- 5 CONFIRMATION OF MINUTES

THAT the minutes of the Corporate Services Committee meeting held on Wednesday, 27 June 2012, be confirmed as a true and correct record of the meeting.

6 PRESENTATIONS

DEDODTS

Nil

•	IVLI	OK13	
	7.1	Chairman's Report	5
	7.2	Treasury Management	7
	7.3	Financial Reporting Standards Update Report	13
	7.4	All of Government Procurement Contracts	17
	7.5	May and June 2012 Interim Financial Report	21
	7.6	Information Services Update	31
	7.7	Manager Property Services Report	35
	7.8	Accounts for Payment June and July 2012	45
	7.9	Action Sheet - Corporate Services Committee 27 June 2012	65
8	REF	PORTS OF COMMITTEE	
Nil			
9	CON	IFIDENTIAL SESSION	
	9.1	Procedural motion to exclude the public	69
	9.1	Port Nelson Ltd Update	69
	9.2	Human Resources Update Report	69
	9.3	Motueka Harbour Endowment Fund	69
	9.4	Forest Manager's Annual Report	70

7 REPORTS

7.1 CHAIRMAN'S REPORT

Information Only - No Decision Required

Report To: Corporate Services Committee

Meeting Date: 16 August 2012

Report Author: Tim King, Chairman, Corporate Services

File Reference:

REPORT SUMMARY

EXECUTIVE SUMMARY

Corporate Services Chair's Report for June and July 2012.

RECOMMENDATION/S

That the draft resolution be confirmed.

DRAFT RESOLUTION

THAT the Corporate Services Committee receives the Corporate Services Chair's Report.

7.1 CHAIRMAN'S REPORT

Information Only - No Decision Required

Report To: Corporate Services Committee

Meeting Date: 16 August 2012

Report Author: Tim King, Chairman, Corporate Services

File Reference:

It is pleasing to see a surplus in the monthly accounts for May, particularly the increase in recoveries. It will be interesting to see if this continues and may be a sign of increasing activity around the region. The decrease in costs still needs to be clarified to see if it was just a result of delayed work or if it signals a true cost saving. Clearly, controlling operating costs is a key to managing our budgets in these challenging circumstances.

It is interesting to note the All of Government Procurement process as outlined in the agenda. This, like the Local Government Funding Agency is a case of back-to-the-future, and while it is hoped that it may offer us cost savings, becoming reliant on Central government to support these initiatives may, in the long term, be an issue.

Lastly, the matter of changing our reporting standards from IFRS to Public Service Reporting Standards is raised. If there is a significant benefit to altering the system we operate under in terms of its readability for the public, and the simplicity of its preparation for our staff, then I support it. If, however, it offers no significant advantage then yet another change to how our operations are reported seems unnecessary.

The use of tablet technology for receiving Council agendas and other paper work has so far been working very well. The software that enables highlighting, note-taking etc is intuitive to use. It certainly is reducing the amount of paper that I receive in the mail.

There are one or two challenges, but these are relatively minor, so at this stage it looks like a worthwhile opportunity.

RECOMMENDATION

That the draft resolution be confirmed.

DRAFT RESOLUTION

THAT the Corporate Services Committee receives the Corporate Services Chair's Report.

Appendices

Nil

7.2 TREASURY MANAGEMENT

Information Only - No Decision Required

Report To: Corporate Services Committee

Meeting Date: 16 August 2012

Report Author: Murray Staite, Corporate Services Manager

File Reference:

REPORT SUMMARY

EXECUTIVE SUMMARY

This report updates Committee members on Council's Treasury Management.

RECOMMENDATION/S

That the report be received.

DRAFT RESOLUTION

THAT the Corporate Services Committee receives the Treasury Management Report for June 2012.

7.2 TREASURY MANAGEMENT

Information Only - No Decision Required

Report To: Corporate Services Committee

Meeting Date: 16 August 2012

Report Author: Murray Staite, Corporate Services Manager

File Reference:

TREASURY: JUNE 2012

1.1 Debt Levels

Council's debt at 30 June 2012 stands at \$155.6 million, with an average interest rate of 5.42%. (June 2011 5.51%). Council's debt includes debt that relates to its share of the Nelson Regional Sewerage Business Unit.

1.2 New Swap Transactions

The Corporate Services Manager has delegated authority to enter into interest rate swaps on behalf of Council on the proviso that it is reported back to this Committee.

The following swaps have been entered into since the last report.

Swap date	Notional Amount \$million	Interest Rate	Term
18 May 2012	2	3.83%	March 2021
18 May 2012	2	3.57%	March 2019
18 May 2012	2	3.22%	March 2017
18 May 2012	2	2.77%	March 2015
20 June 2012	3	3.89%	April 2015
22 June 2012	5	4.46%	November 2016
22 June 2012	3	4.21%	June 2015
22 June 2012	5	3.84%	May 2015

Pleased note the interest rates are the pure swap rates and are net before bank margins are added.

Swap Trade Date	Notional Amount \$million	Termination Date	Original Term
20 May 2012	3	July 2012	April 2014
18 May 2012	5	August 2012	August 2013
18 May 2012	3	September 2012	December 2013
18 May 2012	5	August 2012	November 2014

1.3 Treasury Limits

The following are details of Council's compliance with Treasury limits.

Fixed Rate Maturity Profile Limit

	Minimum	Maximum	Actual: June 2012	Limit Met
1 – 3 years	20%	60%	30%	✓
3 – 5 years	20%	60%	35%	✓
5 – 10 years	10%	60%	36%	✓

1.4 Fixed/Floating Profile

(A maturity greater than 1 year is defined as fixed)

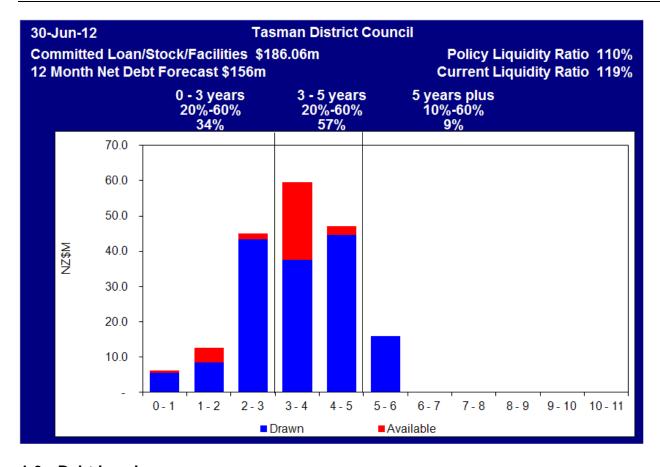
Minimum	Maximum	Fixed Actual: June 2012	Limit Met
55%	95%	74%	✓

1.5 Facility Maturity Limit

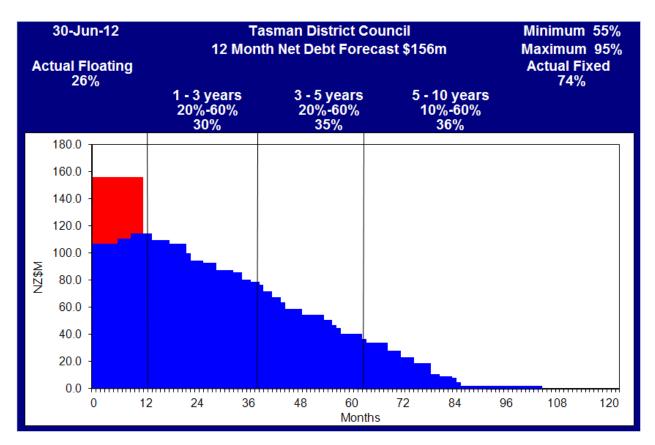
To minimise the risks of large concentrations of debt maturing or being reissued in periods where credit margins are high for reasons within or beyond Council's control, delegated debt maturities are generally spread widely over a band of maturities.

It is important to note the current liquidity ratio exceeds the policy limit. Staff continue to work on reducing bank facilities to ensure that the cost of maintaining facilities is reduced.

While it would have been preferable to be fully in compliance at this point in time with policy, good progress is being made and it is expected that compliance with policy will occur in the near future.



1.6 Debt Levels



Treasury Limits	Actual June 2012	Within Limits
Net Debt not to exceed 20% of equity	13.45%	✓
Net external debt not to exceed 250% of total operating revenues	143.2%	✓
Net interest as a % of total revenues to be less than 20%	6.89%	✓
Net interest as a % of total annual rates to be less than 25%	13.0%	✓
Liquidity over the next 12 months to be at least 110%	119.0%	✓

2 INVESTMENTS

2.1 Council investments which include disaster funds, self insurance funds and general investments total \$5.589 million dollars with an average interest rate of 3.33% (July 2011 3.74%).

3 RECOMMENDATION

That the draft resolution be confirmed.

DRAFT RESOLUTION

THAT the Corporate Services Committee receives the Treasury Management Report for June 2012.

Appendices

Nil

7.3 FINANCIAL REPORTING STANDARDS UPDATE REPORT

Information Only - No Decision Required

Report To: Corporate Services Committee

Meeting Date: 16 August 2012

Report Author: Bryce Grammer, Financial Accountant

File Reference:

REPORT SUMMARY

EXECUTIVE SUMMARY

The purpose of this report is to inform the Committee of recent changes in financial reporting standards.

RECOMMENDATION

That the draft resolution be confirmed.

DRAFT RESOLUTION

THAT the Corporate Services Committee receives the Financial Reporting Standards Update Report.

7.3 FINANCIAL REPORTING STANDARDS UPDATE REPORT

Information Only - No Decision Required

Report To: Corporate Services Committee

Meeting Date: 16 August 2012

Report Author: Bryce Grammer, Financial Accountant

File Reference:

1 PURPOSE

1.1 The purpose of this report is to inform the Committee of recent changes in financial reporting standards.

2 BACKGROUND

2.1 The Local Government Act 2002 requires Council to comply with Generally Accepted Accounting Practices (GAAP) in preparing the Annual Report. GAAP is defined by the External Reporting Board (XRB) to encompass all applicable Financial Reporting Standards (FRSs) and other sources of appropriate authoritative support (for example; exposure drafts of Financial Reporting Standards, International Accounting Standards etc).

3 DEVELOPMENTS IN FINANCIAL REPORTING STANDARDS

- 3.1 The Minister of Commerce has approved a new Accounting Standards Framework (incorporating a Tier Strategy) developed by the External Reporting Board (XRB). Under this Accounting Standards Framework, the Council is classified as a Tier 1 reporting entity and it will be required to apply full Public Benefit Entity Accounting Standards (PAS).
- 3.2 These standards are being developed by the XRB based on current International Public Sector Accounting Standards (IPSAS). The effective date for the new standards for public sector entities is expected to be for reporting periods beginning on or after 1 July 2014. This means the Council expects to transition from New Zealand International Financial Reporting Standards (NZ IFRS) to the new standards in preparing its 30 June 2015 financial statements.
- 3.3 These PAS are still under development, and the Council is unable to assess the implications of the new Accounting Standards Framework at this time. A set of 39 exposure drafts have recently been issued.
- 3.4 The New Zealand Society of Local Government Managers (SOLGM) has prepared a memorandum which summarises the key differences between IPSAS and NZ IFRS. There are approximately 180 differences between IPSAS and the present NZ IFRS. Of these, fewer than a dozen appear to have real implications. The most significant difference is that IPSAS contains a requirement to report income and expenditure information and asset and liability information by operating segment.

- 3.5 XRB does not expect the level of compliance issue that was raised in the transition to IFRS, and considers that only two of the standards will create anything more than minor compliance issues (and one of these is largely irrelevant to local government).
- 3.6 The Financial Management Working Party of SOLGM is considering the standards and what they mean for the sector. It is proposing to host webinars in the near future to promulgate the standards to the sector.
- 3.7 Based on the outcome of these webinars and the extent of changes resulting from the new standards, Council will consider consulting with Nelson City Council about forming a working party to assess the new standards similar to which occurred when NZ IFRS was introduced.
- 3.8 Due to the change in the Accounting Standards Framework for public benefit entities, it is expected that all new NZ IFRS and amendments to existing NZ IFRS will not be applicable to public benefit entities. Therefore, the XRB has effectively frozen the financial reporting requirements for public benefit entities up until the new Accounting Standard Framework is effective.
- 3.9 IPSAS are closely aligned with NZ IFRS at present. However, having standards specific to the public sector allows the industry flexibility in producing standards that best present Council's financial information to its stakeholders.

4 SIGNIFICANCE

4.1 This report is not considered significant in accordance with Council's Significance Policy.

5 RECOMMENDATION/S

That the draft resolution be confirmed.

6 DRAFT RESOLUTION

THAT the Corporate Services Committee receives the Financial Reporting Standards Update Report.

Appendices

Nil

7.4 ALL OF GOVERNMENT PROCUREMENT CONTRACTS

Information Only - No Decision Required

Report To: Corporate Services Committee

Meeting Date: 16 August 2012

Report Author: Russell Holden, Finance Manager

File Reference:

REPORT SUMMARY

EXECUTIVE SUMMARY

To update the Committee on developments Council is taking advantage of in relation to joint purchasing initiatives, through the Ministry of Economic Development and the Department of Internal Affairs through the All of Government scheme.

RECOMMENDATION/S

That the draft resolution be confirmed.

DRAFT RESOLUTION

THAT the Corporate Services Committee receives the All of Government Procurement Contracts Report.

7.4 ALL OF GOVERNMENT PROCUREMENT CONTRACTS

Information Only - No Decision Required

Report To: Corporate Services Committee

Meeting Date: 16 August 2012

Report Author: Russell Holden, Finance Manager

File Reference:

1 PURPOSE

1.1 To update the Committee on developments Council is taking advantage of in relation to joint purchasing initiatives, through the Ministry of Economic Development and the Department of Internal Affairs, through the All of Government scheme.

2 DISCUSSION

- 2.1 As part of the Government's Procurement Reform Programme the Ministry of Economic Development, in conjunction with the Department of Internal Affairs, has launched the All of Government Contract Procurement Programme (AOG). The aim of AOG is to harness the collective buying power and position itself as a customer of choice, and thereby achieve substantial savings for all members.
- 2.2 The All of Government contracts programme involves progressively negotiating supply agreements between the Crown and approved suppliers for selected common-use goods and services.
- 2.3 The AOG contracts are available to all Councils, Government Departments and Schools.
- 2.4 Tasman District Council transitioned to the AOG in May of this year in the General Office Stationery contract. Savings within a range of 12% to 16%, dependant on the product, have been signalled as achievable.
- 2.5 There is an on-line ordering process to place an order to maximise all possible savings, which is underway.
- 2.6 To date the exercise has been straight forward, with little alteration to previous purchasing systems.
- 2.7 It has been signalled that other services will be added to the AOG suite of contracts over time, including; computers, external legal services, electricity, travel, energy management services, passenger vehicles, and print devices.

3 SIGNIFICANCE

3.1 This report is not considered significant in accordance with Council's Significance Policy.

4 RECOMMENDATION/S

That the draft resolution be confirmed.

5 DRAFT RESOLUTION

THAT the Corporate Services Committee receives the All of Government Procurement Contracts Report.

Appendices

Nil

7.5 MAY AND JUNE 2012 INTERIM FINANCIAL REPORT

Information Only - No Decision Required

Report To: Corporate Services Committee

Meeting Date: 16 August 2012

Report Author: Russell Holden, Finance Manager

File Reference: A501

REPORT SUMMARY

EXECUTIVE SUMMARY

This report contains May and June 2012 financial information for the Corporate Services Committee.

RECOMMENDATION/S

That the draft resolution be confirmed.

DRAFT RESOLUTION

THAT the Corporate Services Committee receives the May and June 2012 Interim Financial Report.

7.5 MAY AND JUNE 2012 INTERIM FINANCIAL REPORT

Information Only - No Decision Required

Report To: Corporate Services Committee

Meeting Date: 16 August 2012

Report Author: Russell Holden, Finance Manager

File Reference: A501

1 SUMMARISED INCOME EXPENDITURE STATEMENT AND FINANCIAL POSITION

Actual: Ful (\$000's)	l Year June 2011	Actual: May 2012 (\$000's)	Budget: Full Year June 2012 (\$000's)
101,011	Operating revenue	94,953	99,868
89,939	Operating expenses	94,501	96,143
11,072	Operating surplus (Deficit)	452	3,725
Actual: Ful (\$000's)	l Year June 2011	Actual: May 2012 (\$000's)	Budget: Full Year June 2012 (\$000's)
24,858	Current assets	24,027	16,755
69,239	Current liabilities	32,038	23,222
(44,381)	Working capital	(8,011)	(6,467)
1,221,970	Non current assets	1,238,432	1,290,808
91,127	Non current liabilities	143,521	146,021
1,086,462	Total net assets	1,086,914	1,138,320

As previously reported the major variations to budget are the Port Nelson special dividend, the reparation work from the December 2011 rain event, the valuation of Council's derivatives, the work on Jacketts Island, and the low level of vested assets. Close monitoring of both Income and Expenditure items has seen a surplus reported for the year to date as at 31 May 2012, a pleasing turnaround from previous months. The high level position of each section, with pertinent comments is also attached for information.

Interim June 2012 Position

Whilst most of the information from direct inputs has now been updated into our systems, there still remains substantial work to finalise the year-end accounts. Among the significant items yet to be adjusted are; updating the Joint Venture and Council Controlled Organisations trading positions and the interaction with dividends received by Council and their flow-on effect in Council's Statement of Comprehensive Income. It is these promulgated adjustments as directed by the International Financial Reporting Standards, (IFRS), along with the removal of any inter-company trading, which means the monthly management position will be different to the published annual accounts. At this stage of the process I can report that the total operating income is \$107 million, being some \$7.3

million above budget, and total operating expenditure is \$104 million, \$7.9 million above budget. Whilst this is reporting a net surplus very close to budget, the preliminary state of this information means the result is far from final, and will change once the Annual Report is complete.

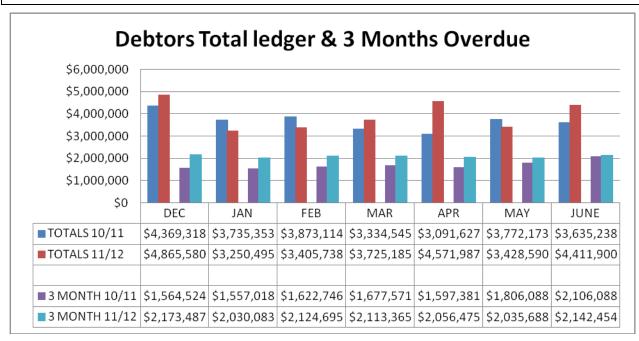
As the year rolls around and the tasks become more complex and enlarged we move straight from one significant exercise to another. As the 2012-2022 Long Term Plan has been completed, staff are now focused on the 30 June 2012 Annual Report. The team's goal remains to have the project completed by 30 September 2012, with Audit sign-off mid October 2012. Audit have confirmed that they will be on-site from 17 September 2012.

2 RATES REBATES

It is pleasing to report that the Rates Rebate scheme has put more funds back into the community than last year. There has also been an increase of Tasman ratepayers benefiting from the scheme.

	2011	2012
Applications	1510	1748
Rebates	\$821,075	\$975,558

3 DEBTORS

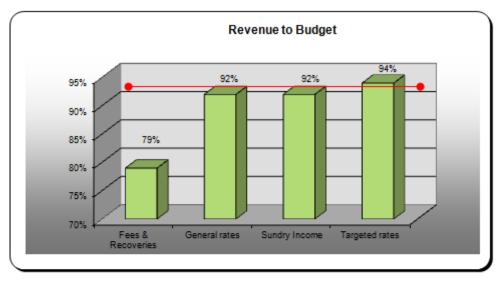


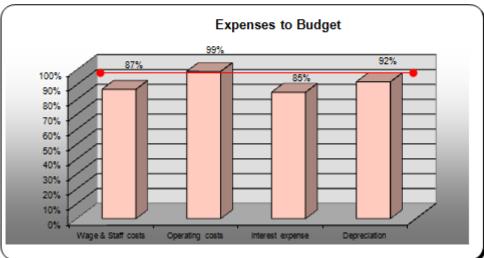
- Outstanding Development Contributions remain a significant portion of the 3
 months and over portion of the ledger. Increased collectability is expected as a
 result of the change in the Development Contribution Policy in the Long Term Plan.
- Total debtors has risen slightly, mainly from invoicing landholders with their share of River Z reparation work, and a higher NZ Transport Agency claim unpaid as at year end.

4

PROFIT AND LOSS STATEMENTS

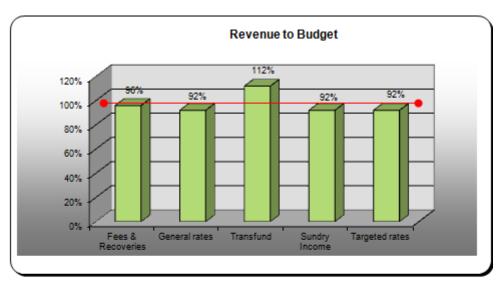
Environment & Planning Profit & Loss Statement

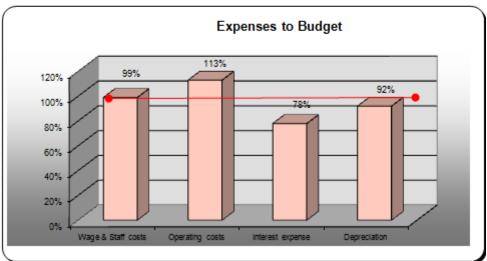




- Resource Consents and Compliance recoveries down on budget. This is driven by market conditions and activity is less.
- Environment Emergency Management costs are at 360% of budget. This is due to the December 2011 Rain Event. The main costs are:
 - Geotech Investigations
 - Infrastructure Repairs
 - Personnel and Other Costs

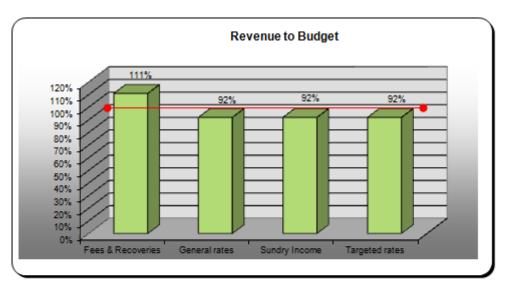
Engineering Profit & Loss Statement

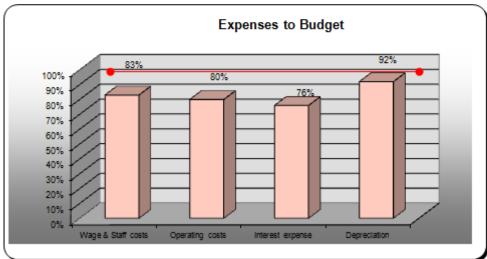




- Transfund recoveries are up on budget as a result of additional emergency work claims.
- Operating Costs are ahead of budget mainly due to Emergency Costs relating to the 2011 Rain Event (Roading) and the 2010 Rain Event (Rivers).
- Unbudgeted costs for Jackett Island have impacted on coastal operating budgets
- Development Contributions are up on budget.

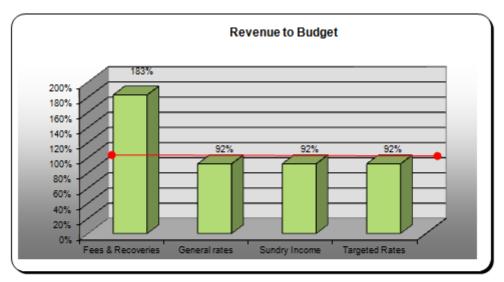
Community Profit & Loss Statement

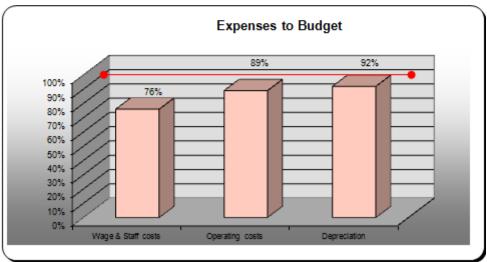




- A significant number of line items are below budget at the year-to-date position.
- Timing of Grants received and operating costs within Community and Sport and Recreation continues to show some variation to budget.
- Camping grounds operating costs are down on budget. This is due to the December rain event, meaning fewer visitors, resulting in less activity.

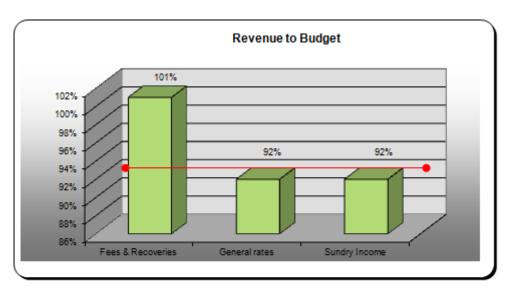
Governance Profit & Loss Statement

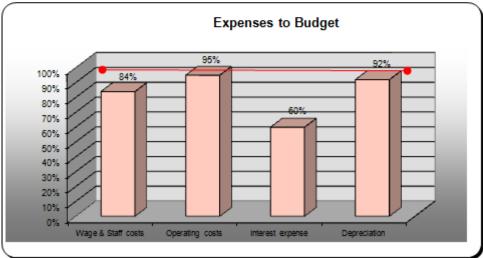




• Fees and Recoveries are up due to a refund from Local Government Funding Agency Seed Money relating to a prior year.

Council Enterprises Profit & Loss Statement





- Increased revenue relate to timing of the Rabbit Island forestry harvesting.
- Increased harvesting costs have impacted on total operating costs.

5 DRAFT RESOLUTION

THAT the Corporate Services Committee receives the May and June 2012 Interim Financial Report.

Appendices

Nil

7.6 INFORMATION SERVICES UPDATE

Information Only - No Decision Required

Report To: Corporate Services Committee

Meeting Date: 16 August 2012

Report Author: Peter Darlington, Information Services Manager

File Reference: A501

REPORT SUMMARY

EXECUTIVE SUMMARY

This report is an update for the Corporate Services Committee on the latest activity and projects in the Information Services Section.

RECOMMENDATION/S

That the report be received.

DRAFT RESOLUTION

THAT the Corporate Services Committee receives the Information Services Update.

7.6 INFORMATION SERVICES UPDATE

Information Only - No Decision Required

Report To: Corporate Services Committee

Meeting Date: 16 August 2012

Report Author: Peter Darlington, Information Services Manager

File Reference: A501

1 Broadband Update

1.1 The Rural Broadband fibre link to Takaka is nearing completion. The latest feedback received is that Takaka schools will be connected by November 2012. Chorus have been contacted for a more accurate date as to when the termination of fibre in the exchange will be completed but no update had been received at the time of writing.

2 Shared Services

- 2.1 The Information Services teams in the Top of the South councils have been meeting to discuss shared services opportunities. The main areas being discussed are;
 - a) Programme and project management
 - b) Business process sharing and alignment
 - c) Regional data storage options
 - d) Regional disaster recovery and backup solutions
 - e) A joint Councils network gateway
- 2.2 It is hoped that these discussions will develop into a series of joint Council business improvement and rationalisation projects.

3 All of Government Procurement

- 3.1 Council has signed the All of Government (AoG) Non-Disclosure Agreement to allow us entry into the AoG pricing agreements. We have also signed the Memorandum of Understanding (MoU) for access to office stationery pricing.
- 3.2 As well as this we have the MoU for printing and multi-function devices to review and will consider the agreements for computers and cellular/mobile in due course.

4 Projects Update

4.1 Email Server Upgrade – The email server has been upgraded with all staff and Councillors now on the new system. This process has been transparent with very little change at the user end.

- 4.2 Citrix Server Upgrade This project is nearing completion. All branch offices are now using the new system. Contractor testing is nearing completion and the entry via remote access is tested and being opened out to staff.
- 4.3 IPads for Councillors The initial testing of IPad devices is now underway with three test machines in use. Results of final testing will be reported back to Council in early September 2012.
- 4.4 Video Conferencing at Golden Bay Service Centre The equipment for this installation has been ordered and is awaiting delivery. No confirmation as to fibre connectivity (to implement the link) has been received from Chorus at the time of writing.

5 Staff Changes

5.1 Liz Hegarty will replace Sue Greatrex as Business Systems Analyst at the start of September. Liz is currently the Development Manager at the Nelson Regional Economic Development Agency. Prior to this role she had wide experience of business analysis and systems implementation in the banking and retail sectors.

6 RECOMMENDATION/S

That the draft resolution be confirmed.

3 DRAFT RESOLUTION

THAT the Corporate Services Committee receives the Information Services Update.

Appendices

Nil

7.7 MANAGER PROPERTY SERVICES REPORT

Information Only - No Decision Required

Report To: Corporate Services Committee

Meeting Date: 16 August 2012

Report Author: Jim Frater, Manager Property Services

File Reference:

REPORT SUMMARY

EXECUTIVE SUMMARY

The report covers:

- Forestry accounts
- Port Tarakohe
- Motueka Aerodrome
- Property issues

RECOMMENDATION/S

That the draft resolution be confirmed.

DRAFT RESOLUTION

THAT the Corporate Services Committee:

- a) receives the Manager Property Services report; and
- b) receives the financial reports for Forestry, Port Tarakohe and Motueka Aerodrome; and
- c) approves receiving the submissions for the Motueka Aerodrome Management and Development Plans and delegates Crs xxx to form a hearing panel and report back to the Corporate Services Committee with any recommended alterations to the plans.

7.7 MANAGER PROPERTY SERVICES REPORT

Information Only - No Decision Required

Report To: Corporate Services Committee

Meeting Date: 16 August 2012

Report Author: Jim Frater, Manager Property Services

File Reference:

1 FORESTRY

1.1 The forestry accounts to 30 June 2012 are attached hereto. These are not the final accounts for the financial year as there may still be adjustments to be made.

2 PORT TARAKOHE

- 2.1 A copy of the accounts for Port Tarakohe to 30 June 2012 are attached. There may be further adjustments to be made before the final balance for the financial year is available and this will be reported to the Committee in due course. The payment for water to Port Tarakohe Ltd for the past six years, and the purchase of water since 15 December 2011 until the end of June 2012, has had a major impact on the Port accounts. The water supply was restored at the beginning of July 2012 and new water meters have been installed so that we can on-charge other users. The Chief Executive has previously reported on the water supply agreement.
- 2.2 A meeting with Milan Talley has been held to discuss the proposals for the Port as signalled in the Long Term Plan.
- 2.3 A constructive meeting with the Port Tarakohe Working Party and representatives from the Marine Farming Association has been held to discuss the proposed wharfage and berthage changes. It was originally intended to present a business case for the weigh bridge, security measures and wharf mounted crane to this meeting of the Corporate Services Committee but one of the outcomes of the meeting held with representatives of the Marine Farming Association, was that the financial review of the Port would be undertaken as a first step. We are fitting this into our work programme following which time a further meeting will be held with representatives of the Marine Farming Association to further discuss the proposals for berthage and wharfage. The financial review will address the various components that make up the Port such as the marina, moorings, wharf, boat compound, boat ramp etc.

3 MOTUEKA AERODROME

3.1 The accounts for Motueka Aerodrome to 30 June 2012 are attached hereto. This is not the final set of accounts as some adjustments may occur. Income for the year has been generally on target with the exception of the fuel levy which is considerably down on previous years. Expenditure is under budget with the impact of six months of the new aerodrome maintenance contract explaining lower maintenance costs.

- 3.2 A meeting of the Operations and Safety Committee was recently held. This committee meets every four months and addresses operational and safety issues as well as best practice.
- 3.3 Following the release of the Aerodrome Management and Development Plans for public consultation, an open day was held at the Motueka Service Centre which was attended by about 20 persons. Twenty one submissions have been received to the plans on a variety of issues. At the previous Corporate Services Committee meeting, the Council indicated that it may consider allowing submitters to speak to their submissions. Due to the number of submissions and the interest shown, it is suggested that a hearing would be appropriate and that it should occur within sufficient time to enable any changes to the draft plans to be brought back to the Corporate Services Committee in September or October 2012. If the Corporate Services Committee is supportive of conducting a hearing, it may wish to consider delegating this to three or four councillors with a brief to receive the submissions, hear those who wish to submit and subsequently recommend any changes to the draft plans back to the Corporate Services Committee.
- 3.4 A debrief of last season's drag racing events has been held and approval given for next season's dates which are as follows:
 - 3 November 2012
 - 1 December 2012
 - 2 February 2013 rain date 3 February 2013
 - 30 March 2013 rain date 31 March 2013.

4 PROPERTY

- 4.1 The land at Salisbury Road has been marketed by Colliers and at the time of writing this report, no offers have been received. They are continuing to work with interested parties and I will keep the Committee informed of any developments.
- 4.2 Westpac have requested an extension of their lease to 31 October 2012 which has been agreed. At the time of writing this report, tenants have yet to be secured. The property can be let as a single tenancy or with separate tenancies on the first and ground floors.

5 DRAFT RESOLUTION

THAT the Corporate Services Committee:

- a) receives the Manager Property Services report; and
- b) receives the financial reports for Forestry, Port Tarakohe and Motueka Aerodrome; and
- c) approves receiving the submissions for the Motueka Aerodrome
 Management and Development Plans and delegates Crs xxx to form a
 hearing panel and report back to the Corporate Services Committee with any
 recommended alterations to the plans.

•									
A	n	n	Δ	n	М	1	^	Δ	c
$\boldsymbol{\Gamma}$	v	v	·		u	•	v	·	J

1.	Appendix 1 - Forestry Accounts	39
2.	Appendix 2 - Port Tarakohe Accounts	41
3.	Appendix 3 - Motueka Aerodrome Accounts	43

June 11 Actual Income 426.310 Harvesting Income 436,065 Total Income 436	
Actual Provisional Provi	
Profit & Loss States This Charter June 2012 Actual Budget 4,74,610 26,99 74,690 118,20 74,690 118,20 74,690 26,90 74,690 118,20 74,690 35,25 441,476 36,26 451,26 4	For the
Profft & Loss Statement (Provisional) 1.44.610	Forestry For the Period Ended 30 June 2012
Actual Ac) 30 June 2012
VTD 11/12 Budget 1,978,051 2,500,051 1,035,905 472,800 93,094 145,000 1,861,043 142,008	
W of Budget 123% 135% 102% 102% 102% 102% 102% 102% 102% 102	
Full Year Budget Budget	
Budget % of Budget 123% 135% 135% 106% 106% 106% 106% 106%	

	8,119,775 A	8,119,775 Net Assets	3,028,917	11,053,653 FI 11,148,692 T		Actual			180,855 0 466,560 T (93,369) S	85,317 H 3,572 W 9,187 M	85,627 G	77,875 W	000	June 11
Note:	Accomplated Equity & Reserves Total Equity	et Assets	3,026,917 Leans	Discours & Infrastructural Assets Total Assets Liabilities	Assets		managed and a second	Balance Sheet (Provisional)	Loop List I commence comment comments Loop Interest - proposed merine losers 180,855 Depreciation 466,550 Total Expenses (95,869) Surphus/(Oefficit)	Harbour Expenses Wharf Maintenance (Minor Works) Marina Maintenance (Minor Works)	Seneral Rates Total Income Expenses	New Marina Income What Income Boas Ramp Fees	Income.	
	8,092,589 8,092,589	8,092,589	2,972,484	11,065,073	No. of the last of	Actual	Н	Provisional)	44,488 217,937 (89,209)	124,562 4,358 843	128,728	21,147	- Seman	This Quarter June 12
	8,113,509	8,113,509	4,714,193	12,000 12,815,702 12,827,702		Budget %			45,245 31,008 44,488 164,664 1,907	39,961 1,913 2,049	52,700 166,571	45,297	Second	r June 12
-	100%	%5001 %50	63%	475% 86% 86 %	п	3			108,530 177,951 590,380 (69,081)	220,311 10,697 12,901	212,553 521,299	89,421 9,330	Access	
									191,981 124,032 177,951 658,654 7,629	159,844 7,650 8,156	210,798 666,283	197,196	Budget	N
									%000 %000 %000 %0	138% 140% 157%	78%	1019		
									180,981 134,032 177,951 658,654 7,629	159,844 7,650 8,196	210,798 666,283	197,186	segue	Full Year Budget
										138% 140% 157%	101% 78%	98 101 980 11798	Budget	Budget

W

Actual Income 12.725 Actual Budget Actual Budget Actual Budget Actual Budget Actual Budget Actual Actual Budget Actual Actual Budget Actual Actual Actual Budget Actual Budget Actual Budget Actual Actual Budget Actual Budget Actual Actual Budget Actual Accumulated Accumulated Accumulated Accumulated Accumulated Equity & Reserves 1.943,790 1.939,995 1.00% 1.00% 1.939,995	This Quarter June 12 YTD 11/12 Actual Budget Actual Budget 4,016 4,108 15,570 16,432 17,253 13,694 51,407 54,774 5,328 4,137 8,371 16,548 3,313 3,400 13,712 13,600 30,310 25,339 99,261 101,354 6,641 10,569 33,243 42,275 2,202 3,740 16,849 42,275 2,202 3,740 16,849 14,950 2,202 3,740 16,849 14,950 2,203 3,140 120,153 132,431 2,491 33,104 120,153 132,435 (2,181) (7,765) (20,892) (31,061) Balance Sheet (Provisional) Actual Budget % of Budget 8,000 1,950,166 1,950,166 100% 1,943,790 1,939,995 100% 1,943,790 1,939,995 100% 1,943,790 1,939,995 100% 1,943,790 1,939,995 100%	This Quarter June 12 YTE Actual Budget Actual B 4,016 4,108 15,570 17,253 13,694 51,407 5,528 4,137 13,711 30,310 25,339 99,261 1 30,310 25,339 99,261 1 30,310 25,339 99,261 1 30,310 32,491 1,059 39,270 224 3,740 16,849 224 3,740 16,849 240 32,491 33,104 120,153 1 (2,181) 7,765) 7,900 29,951 1 8,858 5,000 10,99 15,234 1,955,166 10,99 15,234 1,955,166 10,99 1,943,790 1,939,995 10,099 1,943,790 1,939,995 10,099 1,943,790 1,939,995 10,099 1,943,790 1,939,995 10,099	This Quarter June 12 YTD 11/12 Actual Budget Actual Budget 15:579 16:432 4,016 4,108 51:579 54:774 5,528 4,137 13:594 5,528 4,137 13:71 13:500 30,310 25:339 99.261 101.354 Maintenance 15:934 11.055 39.275 224 224 3,740 16:849 14:955 224 3,740 16:849 14:955 224 3,740 16:849 14:955 224 3,740 16:849 14:955 224 3,740 17:053 13:243 Actual Budget 95 of Budget 8:059 6,641 10:59,024 120:153 132,415 Actual Budget 95 of Budget 8:059 1,950,166 10:0% 1,950,166 10:0% 1,943,790 1,939,995 10:0% 1,943,790 1,939,995 10:0% 1,943,790 1,939,995 10:0%
uarter June 12 I Budget Act 1136 4,108 1 253 13,694 5 258 4,137 1 253 13,490 9 2110 25,339 9 2124 1,055 3 224 1,240 1 224 7,740 1 224 7,740 1 224 1,955,166 2 24 1,955,166 2 24 1,955,166 2 24 1,955,166 2 24 1,955,166 2 24 1,955,166 2 290 1,939,995 9 290 1,939,995	uarter June 12 YTD 11/12 II Budget Actual Budget 116 4,108 15,570 16,432 283 13,694 51,407 54,774 283 3,400 13,771 16,548 313 3,400 13,771 16,548 313 33,243 42,275 34 11,059 33,243 42,275 34 11,059 39,261 101,354 34 11,059 39,220 44,225 34 11,050 33,243 42,275 34 11,050 39,220 44,225 34 11,040 29,951 29,951 91 3,740 15,849 14,950 90 7,490 29,951 29,951 91 33,104 120,153 132,415 81) (7,765) (20,892) (31,061) 24 1,950,165 100% 100% 24 1,950,165 100% 100%<	uarter June 12 YTD 11/12 II Budget Actual Budget 9% of 15,570 13,136 13,139 13,409 13,771 14,548 13,271 14,548 13,271 14,569 13,771 14,569 13,771 14,569 14,275 14,960 12,24 14,960 15,171 100% 11,939,995 100% 11,939,995 100% 11,939,995 100%	
Act Act 5 5 3 3 5 5 6 6 6 6 6 6 6 6 6 6 6 6 6 6	Actual Budget 8 15.570 16.432 6 61.427 54.774 7 8.571 16.548 9 99.261 101.354 9 99.261 101.354 9 16.849 14.959 16	Actual Budget 9% of Budget 9% of Budget Budget 15,570 16,432 46,1477 47,774 16,548 13,771 16,548 13,771 16,548 13,771 16,548 13,771 16,548 14,269 14,269 14,269 14,269 14,269 14,261 120,153 132,415 177% 100% 100% 100% 100% 100% 100% 100%	Actual Budget Budget Sudget Su
8 12 2 1 5 1 Act	Actual Budget 15.570 16.432 61.407 54.774 8.571 16.548 13.713 13.600 99.261 101.354 33.223 42.275 39.220 44.259 16.849 14.960 29.961 29.961 120.153 132.415 (20.892) (31.061) 100% 100% 100% 100% 100% 100% 100%	YTD 11/12 Actual Budget 9% of 15.570 16.432 51.407 54.774 8.571 16.548 13.713 13.600 99.261 101.354 42.275 42.275 42.259 14.960 16.849 14.960 98.07 10.961 29.961 120.153 132.415 (20.892) (31.061) 100% 100% 100% 100% 100% 100%	Actual Budget Budget S2% 15.570 15.432 95% 15.437 12.5% 10.432 95% 10.5%
	The state of the s	Budget	96 of Budget 81 95% 112% 95% 101% 98% 1 13% 92% 103% 103% 103% 103% 103% 103% 103% 103

7.8 ACCOUNTS FOR PAYMENT JUNE AND JULY 2012

Decision Required

Report To: Corporate Services Committee

Meeting Date: 16 August 2012

Report Author: Murray Staite, Corporate Services Manager

File Reference: A501

REPORT SUMMARY

EXECUTIVE SUMMARY

Accounts for payment for June and July 2012.

RECOMMENDATION/S

That the draft resolution be confirmed.

DRAFT RESOLUTION

THAT the Corporate Services Committee approves the June and July 2012 accounts for payment.

7.8 ACCOUNTS FOR PAYMENT JUNE AND JULY 2012

Decision Required

Report To: Corporate Services Committee

Meeting Date: 16 August 2012

Report Author: Murray Staite, Corporate Services Manager

File Reference: A501

1 ACCOUNTS FOR PAYMENT JUNE AND JULY 2012

- 1.1 Attached are the accounts for payment for June and July 2012.
- 1.2 If any member has any questions on these accounts, please contact me prior to the meeting to enable collation of the necessary information.

2 RECOMMENDATION/S

That the draft resolution be confirmed.

3 DRAFT RESOLUTION

THAT the Corporate Services Committee approves the June and July 2012 accounts for payment.

Appendices

June 2012 Accounts
 July 2012 Accounts
 51

ocuednie or exherinitate	WW 17.9C'SD 7LOZ UNF 07		70	epp
Magio Creditors Tasman District	Page No 1			
Schedule of Expenditure June 12 Period Ending	Ending 30 JUN 12		Run Time 20/06/12	8
Date Name 17/02/12 R & D McIlwrick	Purchase REFUND, REJECTED B/C	Amount 500.00-	Total 500.00-	
10/05/12 Pentewan Farms Ltd	REFUND BC APPL	500.00-	1,000.00-	
* HOTABING	NGMBROAD	301.59	9,301.59	
8/06/12 Golden Bay Assn Football Club Inc 8/06/12 Golden Bay Windergarten	SPORT NE RURAL TRAVEL FUND	3,000.00	12,301.59	
8/06/12 H & D Developments	REFUND, BALANCE DEPOSIT	263.50	12,615.09	
8/06/12 T & C J Hargadon		112,20	12,727.29	
8/06/12 Jacks Nethall Club	SPORT NE RURAL TRAVEL FUND	250.00	13,108.79	
8/06/12 Little Lake Holdings Limited	REFUND, BALANCE DEPOSIT	263.50	13,372.29	
8/06/12 MA Shuttleworth Trust 8/06/12 P Maurenbrecher	CHIORINATOR POWER, APR-MAY 201 REFUND, OVERPAID RATES	148.93	13,963.09	
8/06/12 Motueka & District Amateur Swimming	7	500.00	14,612.02	
8/06/12 Motueka High School Rughy Club	SPORT NO RURAL TRAVEL FUND	1.500.00	15,362.02	
8/06/12 Motueka Library	CAS	84.80	16,946.82	
8/06/12 Brian Peacock	SPORT NE KORAL TRAVEL FOND	572.80	28.010.62	
8/06/12 Petty Cash	PRITY CASH REIMBURSEMENT etc	144.20	20,163.82	
8/06/12 Elisa Wiechers	REFUND, LOST BOOK FEE	28.45	20,630.93	
15/06/12 Kevin & Julia Armstrong	0	96.00	20,726.93	
15/06/12 Bell Road Estate Limited	DBLE PAID INVOICE 11055	341.00	33,000.94	
15/06/12 Bolivia Holdings Ltd	CARDENING WAY 2012	02.50	33,763.44	
15/06/12 Denise Burke	REFUND OF LOST BOOK	9.60	33,870.64	
15/06/12 R Cruden	REFUND BALANCE DEPOSIT	364.00	40.00	
15/06/12 Mazel Trust		556.00	34,885.64	
15/06/12 Stan Heywood Painters & Decorators	PREPARE 6 REPAINT FIRE STATION	5,111.75	39,997.39	
15/06/12 S & J Le Huray	PRT REFUND FOR CANCELLED BC	1,105.45	41,433.34	
15/06/12 8 G Morgan	REFUND BALANCE DEPOSIT	00.30	44,000,000 004,000 004	
15/06/12 MT Bradley Builder	PLICATION	500.00	AND INC.	
15/06/12 Nelson Community Food Bank Trust	DOMATION FOR ASSISTANCE	3,683,37	98,189,74	
15/06/12 NZ Instit. of Chartered Accountants	DESIGN DATANCE DESCRIPTION	295.00	98,484.14	
15/06/12 Orange Building Group	BALANCE	1,130.00	99,776.34	
15/06/12 Paul Brockie Builders	REFUND BALANCE DEPOSIT	364.00	100,140.34	
15/06/12 Claude Sargent	REFUND FOR LIM FEE	240.00	102,608.18	
15/06/12 The Salvation Army	DOMATION FOR ASSISTANCE	3,683.37	106,291.55	
15/06/12 Stephanie A Walls	50% REBATE	100.05	106,661.60	
8/06/12 Addock & Donaldson Contractors 8/06/12 Mark Browning	CON 790, MAY 2012	34,823.15	141,484.75	
8/06/12 Building Research Association	MINLY B/C LEVIES, MAY 2012	9,607.01	151,177.44	

o ampairse	acinednie oi Expenditure		MA 72/96/90 ZL0Z UNF 0Z		72	epp
Magi2 Creditors	ors	Tasman District	Page No 2			
Schedule of Expenditure	Expenditure	June 12 Period	Period Ending 30 JUN 12		Run Time 20/06/12	8
				Amount	To	
7885 8	312	Clean int	CUSTOMS FEES etc	TC: 805	51,585	
790/8 88879	121	Concrete & Metals Limited	CON 828, MAY 2012	14,635.48	66,253	
_		Contact Energy Limited	POWER, 7/47 GREENWOOD ST, MOT	91.20	66,344	
		Peter Derlington	6/12	178.78	66,523	
	3/06/12 Deb Fo 3/06/12 Dept o	Deb Foster Archaeological Dept of Building & Housing (Levy pa	MINLY B/C LEVIES, MAY 2012	19,316,52	169,111.73	
-			TAIM W/E 10/6/12	62.92	88,491	
67894 8/0		Edifice Contracts Limited	CON 868, MAY 2012	167,867.80	56,358	
		Gibbons Construction Limited	TM #7. MAY 2012	222 759 97	33,605	
		d		843.16	32,448	
-		Steve Hainstock	TAIM W/E 10/6/12	38.69	32,487	
		Son & Co Ltd		50.00	32,547	
		I & M Traffic Data Limited	CON TIS MAY 2012	15,858,50	61.470	
67902 8/0		Matt McLarin	CLAIM W/E 10/6/12	64.12	61,534	
		Meridian Energy Limited		412.97	61,947	
		Nelson City Council	TRANSFER FEE TO NCC	135.00	62,108	
-		Shelagh Noble	TLAIM W/E 10/6/12	35,95	62,143	
67908 8/0		Constract Nelson	CON 844 MAY 2012	28.539.14	90.884	
		Rout Milner & Fitchett		200.00	91,084	
			POSAL FEES	1,337.57	992, 421	
67912 8/0		Tagmen Rev Forest Comment	LEGAL COST RETURINGEMENT	4.690.92	281 625	
_		Telecon New Zealand Limited		682.93	282,308	
		Telstraclear Limited	CHARGES	153.01	282,461	
	De 2	Tomlinson	EXPENSE CLAIM E/E 10/6/12	244.20	284,905	
		Mahanga Limited		326.10	285,231	
67918 8/0		Claire Webster		146.20	285,377	
-	22	Microck & Donaldson Contractors	CON 790, MAY 2012	27,610.05	410.715	
1	13	hinney Sweeping Service		240.00	410,955	
67922 15/0	12	Auckland Kindergarten Association		20.00	0,975	
**	12	Samioid Tax	MACHINERY HIRE & LABOUR	816.00	412,262	
1	12	Building Networks NZ Ltd		287.50	412,550	
: 1:	; K	Ching Contracting Limited	STORY MAN WAS MAN	483,343.00	895, 893	
67928 15/06/	21	Conferenz	ATTINDNOE AT BULDN IN REFORM SE	2,294.25	999,050	
+	12	Control Services (Nelson) Limited	CONTROL, PARKING	26,751.30	925,801	
111	313	Jeff Cuthbertson	(A)	1,129.70	926,931	
67932 15/06/	171	Downer New Sealand Limited	CON 864, MAY 2812	112,565.57	040,483	
	113	Dusty Diggers Limited	MAY 2012	10,638.39	051,121	
67935 15/0		Fletcher Vautier Moore	OVERPAID RATES	204.50	051,376	
11		Fulton Hogan Limited		4,067.03	055,443	

Magig Creditors	Tasman District	Page No 3			
Schedule of Expenditure	June 12	Period Ending 30 JUN 12		Run Time 20/06/12	B/58
CQ No Date		Purchase	Amount	Total	
67937 15/96/12	GIDSON Timber Limited		1, 747.20	2,057,190.45	
	Golden Bay Community Workers Incorp		1,000.00	2,058,190.45	
	Greenwaste To Zero	CON 622, MAY 2012	4,743,89	2,062,934.34	
	Alister Gunn	BOOK LAUNCH SALES MOT LIBRARY	149.97	2,063,084.31	
	Paul Heywood	MEETING ATTENDANCE CLAIM FORM	600.00	2,063,684.31	
67942 15/06/12	Inland Revenue Dept - Paye	PAY DEDN Tax Deductions etc	158,369.51	2,222,053.82	
	Lloyd Kennedy	EXPENSE CLAIM W/E 19/06/12	650.49	2,222,704.31	
	Meridian Energy Limited	POMER, 7-21 JUNE 2012	78,423.51	2,301,127,82	
	Ministry for the Environment	LEVY RETURN, MAR 2012	33,263.18	2,334,391.00	
	Sol Morgan	TUTORING COMPOST WORKSHOP	188.00	2,334,579.00	
	Mount Campbell Networks Limited	MINLY SITE FEES etc	5,688.81	2,340,267.81	
	Nelson Cycle Trails Trust	LOOP HOURS	21,408.23	2,361,676.04	
67949 15/06/12	Rerry & Sheree Pickering	REIMBURSEMENT, BOUNDARY FENCIN	1,218.00	2,362,894.04	
	Pohara Beach Top 10 Holiday Park	MATERIALS etc	10,324.07	2,373,218.11	
	Robyn Scherer	H/E	201.00	2,373,419.11	
	Kleren Scott	CLAIM	70.42	2,373,489.53	
	Sicon Limited	MAY 2012	1,861.69	2,375,351.22	
	M Gavalas & K Smith		900.00	2,376,251.22	
	David Stephenson	EXCPENSE CLAIM W/E 17/06/12	82.01	2,376,333.23	
67956 15/06/12	Takaka Rugby Football Club	RUBAL TRAMEL FUND APRIL '12	1,725.00	2,378,058.23	
	Tesman Civil Limited	BALANCE OF CLAIM, REDWOOD RD C	14,384,75	2,392,442.98	
	Telecon New Zealand Limited	WITORING	312.63	2,392,755.61	
	Waines Weekly Linited	ADVERTISING	3,108.45	2,395,864.06	
	Mord Property Services	STATUS LOT 44 DP 5620	511.75	2,396,375,81	
	Peter Matson	MAINTENENCE AT 54 OXERD & CRPR	120.00	2,396,495.81	
		PAY DEDN Sthn Cross	3,213,16	2,399,708,97	
	Pentewan Farms Ltd		500.00	2,400,208.97	
C28	R & D McIlwrick		500.00	2,400,708.97	
		PAY DEDN Sthn Cross etc	6,394.19	2,407,103.16	
of Cheques	131		01/01/05/05/05/05		

Attachment 1

ocuedane or exheminima

WW 17:95:90 71.07 UNF 07.

raye:

Agenda

Page 50

MagiQ C	roditors	Tampan Dis	strict		Page No 1				
Schedul	e Of Expendit	ure July	12 Pet	iod Ending	31 JUL 12		Ron Time	2/08/12	11/
CQ No	Date	Kane		200000					
	22/07/11	6 & C Vincent		Purchase		Amount	Total		
27398		Elisa Wischers			F LAPSED BC	330.00-	330.00-		
27483	30/07/12 6/07/12				FORL BOOK AKE	28.45	358.45-		
27484	6/07/12	AB Wood Holdings			COA AFFICATION etc	750.00	391.55		
27485	6/07/12	A D Albury		DOG MEN		50.00	441.55		
27485	6/07/12	Cherie Butchart	i an	DOG REFU		20.00	461.55		
27489	6/07/12	Oppordia Proper			ALANCE DEPOSIT	165.00	626.55		
27488	6/07/12			FLOOD CO		465,75	1,692.30		
27489	5/07/12	B J Flett & G L			97, BOUNDARY FENCE	1,050.00	2,142.30		
		Forest & Bird Go	orden say		TRS PRESENTS	100.00	2,242.30		
27490	6/07/12	D & J Cibson			ALANCE DEPOSIT	20.60	2,262.30		
	6/07/12	Ronald Neke		DOG REFU		50.00	5,312.30		
27492	6/07/12	Sandy Healop		40000000	MOORING PER	59.36	2,371,68		
27493	6/07/13	Gabriella Recvel			RETURNED B/C APPLICATI	500.00	2,571.68		
27494	6/07/12	Lake Rotoiti Sch			FOR REPAINTING	1,150.00	4,021.68		
27495	6/07/12	Land Information	New Zealand		LODGEMENT	176.00	4,197.68		
27496	5/07/12	Chica McIntosh		DOG REFU		50.00	4,247.68		
27497	6/07/12	Lynette Mikaere		DOG REFU		20.00	4,267.68		
27498	5/07/12	Morrison Rent La	200 C		FUND, OVERPAID	1,489.70	5,757.38		
27199	6/97/12	Newhaven Syndica	ste		SUDDIV BOND	2,000.00	7,757.38		
27500	6/07/12	J & C Peterson			ALANCE DEPOSIT	96.00	7,883.38		
27501	5/07/12	Petty Cash			SH REIMBURSEMENT	16.10	7,869.48		
37502	6/07/12	Port Tarakohe Li			ALANCE DEPOSIT	129.50	7,990.96		
27503	5/07/12	Resurgence Coffe		100000000000000000000000000000000000000	ALANCE DEPOSIT	263,50	8,262.48		
27504	6/07/12	Versatile Homes	1981 3 H 1981 1981 1981 1981 19		NLANCE DEPOSIT	397.50	8,659.98		
27505	6/07/12	Mainea Sawmiller			ALANCE DEPOSIT	220,40	8,880.38		
27506	6/07/12	K M P M C Millio			ALANCE DEPOSIT	297.00	9,177.36		
	13/07/12	ASS Bank Limited			KENNEDY etc	3,358.94	12,536,32		
	13/07/12	Annet Building 1			ALANCE DEPOSIT	263.50	12,799.62		
	13/07/12	Brightwater Hall	Connittee		IL OPENING	130.00	12,929.82		
	13/07/12	Nick Feint			ALANCE DEPOSIT	196.50	13,126.32		
	13/07/12	k Grant		REFUND E	ALANCE DEPOSIT	98.00	13.224.32		
	13/07/12	O J Hannah		DOG REFT		50.00	13,274.32		
	13/09/12	Donald Hutchinso			OVERPAID RATES	63.00	13,337.32		
	13/07/12	Incite (Nelson)	Limited	SERVICES		4,054.33	17,391.65		
	13/07/12	A & R Joseph		KAUMATUA	-HONORARIUM	2,010.00	19,401.65		
	13/07/12	Land Information			LODGEMENTS	352.00	19,753.65		
	13/07/12	Motueka Library			EH REINBURSTMINT	76.83	19,830.45		
	13/07/12	J Payne		DOG REPU		20.00	19,850.45		
	23/67/12	Petty Cash			SK REIMBURSENENT	144.60	19,995.05		
	13/07/12	Tasman District			COMPLIANCE	600.00	20,595.05		
	13/07/12	Vrjheid Discret:	ionary	2000 0000	ALANCE DEPOSIT	96.00	20,691.05		
27522	13/07/12	R O Welker		DOG REPU	IND	50.00	20,741.05		
	20/07/12	ASB Bank Limited			COOTE etc	11,267.84	32,008.89		
	20/07/12	Atemai Lend Trus			ESERVE FUND	9,554.00	41,562.39		
	20/07/12	Beez Neez Leisu	re Marchers		HALL, BOND REFUND	60.00	41,622.99		
	20/07/12	R Brereton		DOG REPL		30.00	41,632.89		
	20/07/12	Hamilton Builde:			MIANCE DEPOSIT	500.00	42,152.89		
	20/07/12		hartered Accounts			655.00	43,007.89		
	20/07/12	Orange Building	F1010.50		TION FEE CHARGED TWICE	134.00	43,141.89		
	23/07/12		E Research Limite		STYMESS CHR APPEAL	3,855.31	46,997.20		
27531	23/07/12	David Berkett P	encing Contractor	PENCING		644.65	47,641.85		

Magig o	reditors	Toronto District	Page No 2				
Schedul	e of Expendi	ture July 12 Feriod	Ending 31 JUL 12		Run Time	2/08/12	11/
co No	Date	Name	Purchase	NUMBER	220070		
	23/07/12	BH Wood Contracting Limited	POSTS FOR PLAY AREA	Amount 989.92	Total 48,631.81		
	23/07/12	Bunnings Nelson	COMPOST/WORM HIN				
	23/07/12	Courtward Cafe	CATERING FOR 'DOCK THE LIBRARY	75.00	48,706.81		
	23/07/12	Chaigeborn Farms	SHARE OF RIVER PROTECTION	50.00	48,756.81		
	23/07/12	Susan Dodd	FELTBOARD STORIES	855.00	49,611.81		
	23/07/12	Engraving & Toophy Contre	ENGRAVE KIDS BOOK QUIZ TROPHY	70.00	49,681.81		
	23/07/12	Everynan Records	CD/DAD.8 etc	10.00	49,691.61		
	23/07/12	Eannan Seddon Lawvere	LAND FURCHASE, 22 HOTHAM ST	1,507.90 566.60	51,299.71		
	23/07/12	Kabro Enterprises	CERT - MAT REPLACED ON REQUEST	95.00	51,866.31		
	23/07/12	Matthews Eyewear Eyecars	COURT - 1042 NEPSELLED ON ADDOEST	54.00	51,961.31		
	23/07/:2	Notueka Community Garden	BIGDIGESTER MATERIALS	1.000.00	52,015.31		
	23/07/12	Notueka New World	TRAGOOM SUPPLIES		53.015.31		
	23/07/12	Murchison Sport, Recreation	SUBSIDY FOR 11/12 PIMANCIAL YE	108.38	53,123.69		
	23/07/12	Kational Geographic Society	RENEW T MACS	3,736.29 79.00	56,055.56		
	23/07/12	Paul Galloway Contracting	DIGGES SIZE		56.938.96		
	23/07/12	Riverside Community Trust Board	COTIBUTION TO MATARIKE EVENT	250.00	57,188.98		
	23/07/12	Sutherford Hotel Meleon	FLETCHER VAUTTER MODRE - ACCOM	400.00	57,586.98		
	23/07/12	Sky Network Tolevision Ltd		957.00	58,545.98		
	23/07/12	St John South Island Region	SKY SUBSCRIPTION	165.96	56,711.94		
	23/07/12	Steel & Two Holdings	etc	235.01	58,946.95		
	23/07/12	Tapawera Rugby Pootball Club Inc	MATERIALS	101.51	59,040.46		
1.702.77	23/07/12	Waimea Motors Limited	SPORT ME RURAL TRAVEL PUNCTION PETROL	2,300.00	61,348.46		
	23/07/12	Whitwell's	(5) [3] [3] [3] [4] [4] [4] [4] [4] [4] [4] [4] [4] [4	1,105.90	62,484.36		
	23/07/12		SAYETY SHOES	90.50	62,544.86		
1977977	23/07/12	Wink-Lees Cleaning Services Yelverton Contractors	CLEANING OF MOT HALL FOR JUNE	443.00	62,987.86		
	27/07/12	Automobile Association	MOCKING BLOCKS - MAPUA	2,564.50	65,552.36		
0.000	27/07/12	I A Raird	AA AGENCY THOOME	55.65	65,608.01		
	27/07/12	Beneficiaries and Unwaged	RFC REFUND & GRANTIN LIEU OF C	12,475.00	78,083.01		
	27/07/12		GRANT REFUND SUBDIV & MAINT BOND	575,00	78,658.03		
	27/07/12	Brightwater Developments Rachel Cederman	DOG REFUND	8.662.00	87,320.01		
	27/07/12	Flaine Anne Green	DOG REFUND	12.50 20.00	87,332.51		
	27/07/12	Helmore Ayers Lawyers		1 1 1 1 1 1 1 1	87,352.51		
	27/07/12	Jennian Homes Welson Baye Ltd	REFUND LIM FEE PAID TWICE REFUND BALANCE OF DEPOSIT	240.00	87,592.51		
	27/07/12	Cabriella Kerwella		500.00	67,733.51		
	27/07/12	B & J Lover	REFUND, CANCELLED B/C REFUND MALANCE OF DEPOSIT	900.00	88,233.51		
	27/07/12	H K May	REFUND BALANCE OF DEPOSIT	106.50	89,240.03		
	27/07/12	Deborah Rebecca Mead	RATES REPAIR REPUND		89.820.01		
	27/07/12	P & A Nurton	REFUND BALANCE OF DEPOSIT	380.00 364.00	90,184.01		
	27/07/12	RE Instit. of Chartered Accountants					
	27/07/12	Petty Cash	REIMBURSEMENT	855.00 246.40	91,035.01 91,285.41		
	27/07/12	Presbyterian Church Property Trust		2,213,67	93.499.06		
	27/07/12	R & K Ritchie	REFUND, B/C METUHNED	5,503.56	99,002.64		
	27/07/12	Tahumanui Community Centre Inc	PROVIDE WAY2GO PROGRAMME				
	27/07/12	T Takao	HOHA - TRANSLATION	50.00	104,752.64		
	27/07/12	J D L Tasker	DOG REFUND	50.00	104.652.64		
	27/07/12	The Red Beret Cafe	CATERING	211.00	105,063.64		
68420		Inland Revenue Dept - Paye	PAY DEDW Cax Deductions etc	146,581.51	151,645.15		
		Scott Abbott	OVERPAID DOS REGISTRATION				
68421		7.77.7 (4.77.77.7 P. m m m m.		50.00	251,695.15		
58422		Abseil Tree Care Ltd AR Page Limited	JOB NUMBER 37178	1,334.00	251,029,15		
58423			VEHICLE REPAIRS	385.65	253,414.81		
58424	6/07/12	Branch Design	EIGN CONELECCTION COST.	2,374.70	255,789.51		

MagiQ C	reditors	Tasman District	Page No 3	7			
Schedul	e Of Expandi	ture July 12 Period	Ending 31 JUL 12		Run Time	2/08/12	11/
CQ No	Date	Name	waterpress		9/5/2012		
68425	5/07/12	R W Brown	Purchase	Amount	Total		
68426	5/07/12	Mark stronging	LAROUR, WAREFIELD RESURVES CONTRACT CLEANING	250.00	266,039.51		
68427	6/07/12	Panela Cartmell	DOG REFUND	120.54	256,168.05		
68428	6/07/12	Cawchron Institute		20.60	256,188.05		
68429	6/07/12	Ceva Logistics (NE) Limited	PROJECT WORK	1,060.88	257,248.93		
68430	6/07/12	Concrete & Notals Limited	CUSTOMS PEES etc	B15.C1	258,063.94		
68431	6/07/12	Peter Darlington	CON 828, JUNE 2012	23,362.20	281,426,14		
66432	6/07/12	Rabi Doerper	EXPENSE CLAIM W/B 8/7/12 SUPPLY MATERIALS & CONSTRUCTIO	91.11	281,497.25		
68433	6/07/12	Downer New Zealand Limited	CON 864, JUNE 2012	2,575.88	284,073.13		
68434	6/07/12	D93 (ME) Limited	APPLE IPOD	31.174.20	315,247.33		
68435	6/07/12	Bdifice Contracts Limited		258.99	325,506.32		
68436	6/07/12	Gibbons Construction Limited	CON 868, JUNE 2012 PROGRESS CLAIM 8, OFFICE ALTER	93,940.86	409,447.18		
68437	6/07/12	Kylie Gibeon			639,093.96		
68438	6/07/12	Home Transfer Centre	CLEANING, MURCHISON	163.00	639,255.96		
68439	6/07/12	Bill Nope	RATES REBATE REFURD CONTRACT CLEANING	580.00	639, 835.96		
68440	6/07/12	IND Construction Limited	PROGRESS PAYMENT 1, MOT SPORTS	64.26	639,900,22		
68441	6/07/12	L & N Traffic Data Limited		6,345.07	548,245.29		
68442	6/07/12	Richard Malcolm	CON 719, JUNE 2012 6 MINGAY REIMBURBEMENT etc	12,401,15	660,646.44		
60443	6/07/12	John Mathieson		400.00	661,046.44		
68444	6/07/12	Paul McConachie	CAR GROOWING, JUNE 2012	500.00	561,546.44		
68445	6/07/12	Lindsey NcKenzie	EXPENSE CLAIM W/E 8/7/12	29.50	661,575.94		
68446	6/07/12	Heridian Energy Limited	EXPENSE CLAIM W/E 8/7/13	40.40	661,616.34		
68447	6/07/12	Ministry for the Environment	ROAD RES, CNR ARBOR-LEA AVE ST BVBS VALLEY LAXOFILL LEVY	852.58	662,468.92		
68448	6/07/12	Motueka/Kiyosato Priendship Committ	SC 1986 1 1 1 1 1 1 1 1 1 1 1 1 1 1 1 1 1 1 1	31,118.55	593,587.58		
68449	6/07/12	Nelson City Council	INTERNAL AFFAIRS, DO TOO IN ER	2,605.00 55,126.92	595,587.58 750,714.50		
68450	6/07/12	Welson Creek Skateboards	NAPUA SKATEPARK DEVELOPEMENT	7,703.74	758,418.24		
68451	6/07/12	NSCU South	REIMBURSEMENTS, MOTUERA, JUNE	2,200.00			
68452	6/07/12	O'Heills Gourmet Butchery & Delicat		270.25	760,618.24 760,885.49		
68453	6/07/12	Orbit Corporate Travel	TRAVEL, S ROWARDS etc	550.00	761,438.49		
68454	6/67/12	Printhouse	NEWSLINE #276 etc	4,951,90	766,390.39		
68455	6/07/12	Recommended By Your Mus	BAND SERVICES/EQUIPMENT HIRE	2,160.00	768,580.39		
68456	6/07/12	Selwyn King Builders	FENCING REIMBURSEMENT	2,116.00	770,666.39		
68457	6/07/13	Dave Shaw	EXPENSE CLAIM W/E 8/9/12	15.26	770,581.63		
68458	6/07/12	Sicon Limited	CLAIM PC-10, JUNE 2012	1,861.69	772,543.34		
68459	6/07/12	Selwyn Steedman	EXPENSE CLAIM W/E 8/7/12	209.00	772,752.34		
68460	6/07/12	Telecom New Realand Liwited	011 ASSET MANNAGEMENT etc	7,856,15	780, 508, 49		
68461	6/07/12	Tiskina Te Taiso Limited	IWI MANAGEMENT PLAN	5,462.50	785,070.99		
68462	6/07/12	A Tomlinson	EXPENSE CLAIM W/E 8/7/12	244.20	786,315.19		
68463	6/07/12	Yonkin & Taylor Limited	LER RIVER DAM DESIGN	223,675.00	1,009,990.19		
68464	6/07/12	Peter Matson	LIBRARY REPAIRS	36.00	1,010,026.19		
68465	6/07/12	Yonder Star Led	REPUND HOORING FEE	1,815.40	1,011,842.59		
	13/07/12	Sandra Boyd	EXPENSE CLAIM W/E 15/7/12	54.77	1,011,097.36		
	13/07/12	Building Research Association	MTHLY B/C LEVIES, JUNE 2012	10,815.07	1,022,712.43		
	13/07/12	D Studh-King	EXPENSE CLAIM W/R 15/7/12	767.50	1,023,479.53		
	13/07/12	Cameron John Burton	MURSERY WILLOW BARVESTING	2,165.59	1,025,645.52		
	13/07/12	Champion Road Development	REFUND PART D/CS FOR SUBDIV	9,907.38	1,035,552.90		
	13/07/12	Ching Contracting Limited	CON 867, JUNE 2012	94,810.72	1,130,363.62		
	13/07/12	CJ Industries	CON 869, JUNE 2012 etc	119,097.51	1,249,461.13		
68473	13/07/12	Concact Energy Limited	7/47 GREENWOOD ST, MOTUEKA	44.92	1,249,506.05		
	13/07/12	Control Services (Nelson) Limited	PROVIDE CONTRACT SERVICES	26.751.30	1,276,257.35		
68475	13/07/12	Dept of Building & Housing (Levy pa	MYHLY B/C LEVIES, JUNE 2012	21,738.29	1,297,995.64		

Magio C	reditors	Tonmon District	Page No 4				
Schedul	e Di Expendi	Lure July 12 Period	Ending 31 JUL 12		Rum Time	2/08/12	11/
CQ No	Date	None	Purchase	Amount	Total		
68476	13/07/12	Rahi Doerper	ADMIN PEB, JUNE 2012	114.35	1,298,109.99		
68477	13/07/12	Thil Doole	EXPENSE CLAIM W/E 15/7/12	195.00	1,298,264.99		
66476	13/07/12	Downer New Sealand Limited	COM 757.JUNE 2012 etc	403,803.72	1,702,068.71		
68479	13/07/12	Martin Doyle	EXPENSE CLAIM W/E 15/7/12	45.00	1,702,113.71		
68480	13/07/12	Roomomic Development Association o	48 0 1 3 1 3 1 3 1 3 1 3 1 3 1 3 1 3 1 3 1	310.00	1,703,223.71		
68481	13/07/12	Estuary Adventures	PASSENGERS ON FLAT BOTTOM FAIR	162.00	1,702,305.71		
68462	13/07/13	Pish & Game New Yealand	MWAC, AIR TRAVEL REIMBURSEMENT	273.00	1,702,658.71		
68483	13/07/12	Pulton Hogan Limited	CON 788, JUNE 2012 etc	773,414.36	2,476,073.07		
68484	13/07/12	Greenwaste To Nero	COM622, JUNE 2012	5,985.75	7,482,059.82		
68485	13/07/12	Hamish's Ice Cream Parlour & Cafe	NORNING THE CATERING	168.00	2,482,226.82		
69496	13/07/12	Hamish. Fletcher Lawyers	LAND FOR MURCH NWTP ded	3,267.95	2,485,191.77		
68487	13/07/12	Adrian Homphries	EXPENSE CLAIM W/E 15/7/12	165.50	2,485,661.27		
68458	13/07/12	Knappe Lawyers	REPUND, OVERPAID RATES SETTLEM	288.32	2,495,949.59		
68465	13/07/12	Jenni Komarovsky	EXPERSE CLAIM W/E 15/7/12	54.10	2,486,003.69		
68490	13/07/12	LGWZ Conference Account	etc	7,775.90	2,493,778.59		
58491	13/07/12	Local Covernment NE		115.00	2,493,393.69		
66492	13/07/12	P N Luddon	INDOOR PLANT MAINTENANCE	2,908.80	2,495,802.49		
68493	13/07/12	McIndoe Urban Limited	URBAN DESIGN PANEL	1,169.88	2,497,963.37		
58494	13/67/12	Soe Moulam	PETTY CASE REINBURSEMENT	63,67	2,498,032.04		
68495	13/07/12	Welson Alarms	REPURD, PD TOC IN ERROR	100.00	2,498,132.04		
60496	13/07/12	Anni Nickel	MURSERY BARVEST	646.00	2,498,778.04		
68497	13/07/12	Oldfields Welson	CON 807, JUNE 2012	29,517.49	2,520,295.53		
68458	13/07/12	Orbit Corporate Travel	etc	1,717.61	2,530,013,14		
68459	13/07/12	Paul Russ Furniture Movers	SHIFT OFFICES TO STORAGE	450.00	2,530,463,14		
68500	13/07/12	Powertech Nelson	CON 873, JUNE 2012 etc	134,118.16	2,664,581.30		
68501	13/07/12	Rout Milner & Fitchett	RATES REPUND, CREDIT	79.90	2,664,651,30		
68502	13/07/12	Rose Skilton	CARPET REDAIRS	120.75	2,664,772.05		
68503	13/07/12	Sollys Freight (1976) Limited	CON 830, JUNE 2012	309,270.01	2,974,042.06		
68504	13/07/13	Sam Stuart	NURSERY HARVEST	1,003.50	2,975,065.06		
68505	13/07/12	Tanuan Civil Limited	CON 820, JUNE 2012	1,115.22	2,976,160.28		
68506	13/07/12	Telecom New Sealand Limited	007 COMMUNITY SERVICES etc	218.40	2,975,378.58		
68507	13/07/12	Torrent Bay Township Committee	TORRENT BAY JETTY A/CS	24,865.00	3,001,243.68		
68506	13/07/12	Millibrordus Van der Velde	MURSERY HARVEST	399.50	3,001,643.18		
68509	13/07/12	Adrienne Wylde	CARRYAKING, B/W HALL	1,383.20	3,003,026.38		
68510	13/07/12	Sintel Cogent Limited	SERVICE CONTRACT BILLING	1,052.50	3,004,118.88		
68511	20/07/12	Angels for Children Trust	DONATION	400.00	3,004,518.90		
69512	20/07/12	Abel Tasmen Sailing Adventures	PART REFUND CVO LICENCE	108.33	3,004,627,21		
68513	20/07/12	B H Beuke	DEPOSIT PAID TWICE	900.00	3,005,527.21		
68514	20/07/12	H Botica	DOG REFUND	50.00	3,005,577.21		
68515	20/07/12	Steven Campbell	RATES REFUND SETTLEMENT	1,040.00	3,005,517.21		
	20/07/12	Ceva Logistics (NE) Liwited	CUSTOMS PEES	196.32	3,006,813.53		
68517	20/07/12	R L Chilton	DOG REPUND	50.00	3,006,863.53		
	20/07/12	Ching Contracting Liwited	CONTRACT 839 36/06/12	290,505.58	3,297,365.11		
	20/07/13	City Contracting 2005 Ltd	EXCAVATOR HIRE	193.20	3,297,562.31		
	20/07/12	W A & T M Climo	C/W CAMP MANAGEMENT	5,750.00	3,303,322.32		
	20/07/12	Collingwood Memorial Hall	SUBSIDY MAY-JUNE etc	588.50	3,303,900.81		
	20/07/12	CRT Society Limited	MATERIALS etc	1,037.78	3,304,938.59		
	20/07/12	G J Curnow	EXPENSE CLAIM M/E 22/7/12	37.16	3,304,975.75		
	20/07/12	Cutting Edge Signs & Graphics	SUPPLY MATERIALS AND SIGNS etc	1,782.50	3,306,758.25		
	20/07/12	Helan Dempster	EXPENSE CLAIM W/E 22/7/12	1,764.56	3,308,522.81		
68526	20/07/12	Mdifice Contracts Limited	CONTRACT 868 - 4 JULY 12	23,773.95	3,332,296.76		

Magig C	redicors	Tasmen District	Page No 5				
Schedul	e Of Expendi	cure July 12 Period	Ending 31 JUL 12		Rum Time	2/09/12	11/
CQ No	Date	Name	Purchase	400000	92000		
	20/07/12	EGR Limited	MATERIALS	Ampent	Total		
	20/07/12	Yulton Bogan Limited		632.5C	3,332,929.26		
	20/07/12	Goldpine Industries Limited	COW 781, JUNE 2012 etc MATERIALS	172,729 32	3,505,650.50		
	20/07/12	John Renton Harrison	DOG REFUND	9,098.75	3,814,757.33		
	20/07/12	Inland Revenue Department - FDT	PPT. JUNE 2012	50.00	3,514,607.33		
	20/07/12	Inland Revenue Dept - Paye	PAY DEDN Tax Deductions etc	31,956.06	3,526,763.39		
	20/07/12	Daimon Johnson	CTRANTING, POHARA HALL etc	156,569.10	3,683,332.49		
	20/07/12	Daryl Kearns	REIMBURSED EXPENSES M/H 22.07.	336.90	3,683,860.19		
	20/07/12	Adie Leng	EXPENSE CLAIM W/B 22/7/12	86.7d	3,683,946.95		
	20/07/12	Lollo Kiki Designs	9 METAL SIGNS	299.00	3,684,245.95		
	20/07/11	G & S Martyn	REIMBURSEMENT, KOOF REPAIRS	126.50	3,684,372.45		
	20/07/12	Roger Matheson	WAGES	416.00	3,664,788.45		
	20/07/12	Mart McTarin	EXPENSE CLAIM W/E 22/7/12	37.50	3,684,825.95		
	20/07/12	A R McLeod	REFUND, CVO PEE	86.68	3,684,912.63		
	20/07/12	D 8 Melville	MOTUREA MALIONAY	2.787.99	3,687,700.62		
	20/07/12	Meridian Energy Limited	POMER. JUNE 2012	71,150.79	3,758,851.41		
	20/07/12	Motucka & District Historical Assn	GRANT/DISCRETIONARY PURD	500.00	3,759,351.41		
	20/07/12	Motueka 50+ Walking Group	DISCRETIONARY FUND AWARD	500.00	3,759,851.41		
	20/07/12	Nelson Bays Suruki & Subaru	BUBARH OUTBACK SL T WACCH	46,522.15	3,806,373.56		
	20/07/12	Nelson Commercial Realty Ltd	SALISBURY RD ADVERTISING	4,979.60	3,011,353.16		
	20/07/12	Nelson Taumun Cycle Trails Trust	LOOP HOURS AND DISBURSEMENTS &	27,471.34	3, 838, 824,50		
	20/07/12	Nicholas Davidson QC	PROFESSIONAL FEES etc	83,892.50	3,922,717.00		
	20/07/12	Sholosh Noble	EXPENSE CLAIM W/B 22/7/12	85.84	3,922,802.84		
	20/07/12	Oldfields Welson	BARK SITE CYCLE TRACK	16,266.35	3,939,069.23		
	20/07/12	Pitt & Moore	LIM CANCELLED 120 TOTARA VIEW	248.00	3,939,317.23		
	20/07/12	GF & V Pu-Cooper	REFUND, OVERPAID WATER RATES	200.00	3,939,937.23		
	20/07/12	Bobin Simpson Dasign Limited	MAPUA WATERFRONT PARK-STAGE 3	5,685.60	3,945,202.83		
	20/07/12	Eristen Sharpe	DOG REFUND	15 00	3,945,221.03		
	20/07/12	Smart Environmental Limited	COM613, JUNE 2012	221,733.40	4,166,955.23		
68556	20/07/12	Glenn Stevens	EXPENSE CLAIM W/R 22/7/12	60.00	4,167,015.23		
	20/07/12	Tasman Civil Limited	PROGRESS CLAIM NO 1	14,753.93	4,181,769.16		
68558	20/07/12	Toylors Contracting Limited	00M840, JUNE 2012 oto	103,121-07	4,284,891.03		
68559	20/07/12	Telecon New Zealand Limited	MAIN OFFICE etc	5,603.01	4,290,494.04		
68560	20/07/12	Telstraclear Limited	MOBILE BILL R MATRESON	154.61	4,290,648.65		
68561	20/07/12	The Landscaping Company	WEED CONTROL, TORRENT DAY etc	714.15	4.291.362.80		
68552	20/37/12	Tiakina Te Taian Limited	INI MONITORING MELSON CYCLE TR	80.51	4,291,443.31		
68563	20/07/12	A Toulinson	EXPENSE CLAIM M/R 22/7/12	244.20	4,291,687.51		
68564	20/07/12	S N Walker	DOG REFUND	50.00	4,291,737.51		
68565	20/07/12	Westpac NZ Ltd	REFUND, M S FAIRCLOTH	876.80	4,292,614.31		
68556	24/07/12	3M New Zealand Limited	FENCE SCANNER	14,087.50	4,306,701.01		
68567	24/97/12	3R Group Limited	PAINTWISE WOLUME CHARGES MAY '	690.00	4,307,391.81		
50550	24/07/12	Abel Tasman Sea Shuttle Limited	USE OF BARGE MADUA etc	14,411.00	4,321,862.61		
68569	24/07/12	Absolute Energy	HEATFUMP INTALLATION etc	27,541.24	4,349,344.05		
68570	34/07/13	ACM New Zealand Limited	BERVICE PER	472.91	4,349,816.96		
69571	24/07/12	AGPIRST	MEETING WITH BIOSECURITY STAFF	462.65	4,350,279.61		
68572	24/07/12	Air New Realand Limited	PLIGHTS	4,040.05	4,354,319.66		
68573	24/07/12	AJ & DA Dumlop Limited	ORDER NO MCKERS 20927	1,265.00	4,355,584.66		
69374	24/09/12	Chris Alison	GET MOVING PROJECT	1,549.20	4,357,133.86		
68575	24/07/12	All Books New Zesland	BOOKS etc	20,856.37	4,377,990.23		
68576	24/07/12	Allied Press Limited	PAPERS FROM APRIL AND MAY etc	214.20	4,378,204.43		
68577	24/07/12	Amora Hotel	ACCOMMODATION	607.00	4,378,811.43		

MagiQ C	reditors	Tasvan District	Parge No 6				
Schedul	e Of Expendi	ture July 12 Period	Ending 31 JUL 12		Run Time	2/08/12	11/
DQ No	Date	Yame	Purchase		2050501		
2030000	24/07/12	AMS Deajon Limited	PLAN CHECKING SERVICES	Amount	Total		
	26/97/12	Anatoki Lodge Motel	ACCOMODATION: ADRIAN HUMPHRIES	3,251.63	4,382,063.06		
	24/07/12	Andrew Burnett Contracting	DIGGER HIRE	3,433.90			
68581	24/97/12	Andrew Craig Landscape Architect Lt	4555 01100 1100 1100 1100 1100	13,070.90	4,385,640,46		
	24/07/12	Aqualing Research Limited	RINAXA FLAINS GROUNDMATER MODE	37,014.19	4,435,725.55		
68583	24/07/12	Aquatic Boyiromental Sciences Ltd		3,156.75	4,436,882.30		
68584	26/07/12	Armacec Invironmental Lcd	MOT WHIP PILOT PLANT	19,735.15	4,458,617.45		
66585	24/07/12	Armourguard Security Limited	SECURITY WASHBOURN GARDENS etc	341.84	4,458,959.29		
66586	24/07/12	Ascent Technology Limited	,,,,,,,,,,,,,,,,,,,,,,,,,,,,,,,,,,,,,,,	336.57	4,455,255.86		
68587	24/07/12	C F & A L Ashford	REPAIRS	1.550.11	4,460,853.97		
66568	26/07/12	Audit New Zealand	AUDIT OF FINANCIAL STATEMENTS	41,611.65	4,502,465.62		
68589	24/07/12	Aurecon New Sealand Limited	SALISBURY RD/QUEEN ST INTERESC	4,476.00	4,506,941.62		
60590	24/07/12	B & G Security	SECURITY RABBIT ISLAND	965.54	4,507,907.16		
68591	24/07/12	Barbara Dunn Modia & Communications	WORK DONE FOR WHAC	5,075.00	4,509,982.16		
68592	24/07/12	Day Nurseries Garden Centre (2007)	SUBSIDY FOR WORM FARMS	30.00	4,510,012.16		
66593	24/07/12	Bay Rent-A-Car	MINI VAN HIRE	40.00	4,510,052.16		
68594	24/07/12	Baycorp N Z - 3085562Bay	BAYCOMP	60.38	4,510,112.54		
68595	24/07/12	Baylink Hotspot	TARAKOHE HARBOURMAETER'S OFFIC	53.05	4,510,165.59		
66596	24/07/12	Bays Apparelmaster	TOWLES etc	593.01	4,510,750.60		
68597	24/07/12	Rennetts Plumbers Ltd	CLEAR BLOCKED DRAIN	239.20	4,510,997.80		
68598	24/07/12	Best & Mest (2004) Limited	MEATPUNG RICH LIB etc	10,294.34	4,521,292.14		
66599	24/07/12	Bingo Skip Hire Limited	EMPTY MINI SKIP etc	705.00	4,521,557.14		
68600	24/07/12	Bisurk Wilk Distribution Cimited	MELIC	44.99	4,522,042.13		
68601	24/07/12	Blacks Pasteners Limited	SUPPLIES	127.91	4,522,170.04		
68602	24/07/12	Blackwoods Protector	PAINT etc	89.25	4,522,259.29		
68693	24/07/12	BlueHell Florist	BOUQUET (TARA) etc	100.00	4,522,359.29		
40989	24/07/12	DiveberryIT Limited		7,051.63	4,529,410.92		
68605	24/07/12	BlueCo Communications Limited		44.99	4,529,455.91		
68606	24/07/12	BOC Limited	SAMPLES	196.94	4,529,652.85		
68607	24/07/12	uoffa miskell	XINA APPEAL	4,499.87	4,534,152,72		
86688	24/07/12	Hoxman Alpha Limited	CONTAINER LEASING	124.78	4,534,277.50		
	24/07/12	Brade Smaeh Repaire	REPAIR CMR910	1,861.28	4,536,138.78		
	26/07/12	Bridon New Zealand Limited	BUPPLISS REF 35545 etc	547.33	4,536,686.11		
	24/07/12	Huilding Connexion	BOOK CASE REPAIRS etc	410.44	4,537,096.55		
	24/07/12	Building Consent Solutions Limited		5,083.00	4,542,179.55		
	26/97/12	Bulletin Net (N2) Limited	MONTALY FEES	216.55	4,542,398,10		
	24/07/12	Cadwalladar tree Consultancy	THEE CONSULTANCY FOR JUNE etc	2,613.05	4.545,011.15		
	24/07/12	Cafe on Oxford	CATERING MOTORCYCLE COURSE etc	1,155.21	4,546,166.16		
	24/07/12	Call Care Answer Service	SERVICE CHARGE	934.26	4,547,100.56		
	24/07/12	Cawthron Institute	SAMPLES etc	33,618.66	4.580,719.22		
	21/07/12	Central Takaka Water Board	MATER READING	319.00	4,580,938.22		
	24/07/12	CM2M Beca Limited	TAKAKA WWTP PEER REVIEW	25,546.57	4,606,478.79		
	24/07/13	Chambo's Digger Hire	REPAIR LEAKS ON PIPELINE	661.25	4,607,140.04		
	24/07/12	CJ Industries Martin Clark	REEP MOT BEAUTIFUL etc RIDE ON PROJECT	561.95	4,607,701.99		
	24/07/12		TOWELS SEC	1,600.00	4,609,421.01		
	24/07/12	Cleaning Technology Welson Cleanlisk	HANDTOWELS	56.98	4,609,421.01		
	24/07/12	Collingwood Park Notel	ACCOMMODATION REF:36128	149.00	4,609,626.99		
	24/07/12	Collingwood Tavern Limited	CATERING	83.90	4,609,710.89		
	24/07/12	Commercial Door Services	REPAIR AUTOMATIC DOOR etc	1,454.69	4,611,165.58		
	24/07/12	Computer Competence	A STATE OF THE PROPERTY OF THE	810.00	4,612,005.58		
1.7				E STATE OF THE STA			

MagiQ C	reditors	Tesman i	Dietrict		Va	ge No 7					
Schedul	e Of Expendit	are July	12	Period	Ending 3: JU	l. 12			Run Time	2/08/12	11/
CO 190	Date	Name			Purchase			Amount			
42000	24/07/12	Concrete & Met	rale Idmited		KINA BEACH DD	TOOPERATO			Total		
	24/07/12	Contact Mnergy			ELECTRICITY e	500		7,687.53	4,619,693.11		
	24/07/12	Cooper Webley			TOC MODILE	LAC!		62.17	4.619,755.28		
	24/07/12	Copyart Limite			LAMINATING et			185.28	4,619,942.16		
	24/97/12	Corporate Expr		A	2 % BROCHURE			35.99 30.16	4,619,976.15		
	24/07/12	Credit Recover						136.00	4.620,008.33		
	24/07/12	Credit Mecove:						4,886.27	4,620,146.33		
	24/07/12	Crighton Ander			PLETCHER VAUY		WYPP o	21,486.68	4,646,719.28		
	24/07/12	Cumulus Ceachi			WORKSHOPS AND			966.00	4,647,685.28		
	24/07/12	Datacon System	(27.) (April 1910 C	and a real	6,152.50	4,653,837.78		
	24/07/12	Datamail Limit			DOG REGISTRAT	LOW MATTERIN		1,647.44	4,655,485.22		
	24/07/12	David Bateman			HONDOODE	TON THIS SOUT	N. Ti	99.42	4,655,584.64		
	24/07/12	Davidson Envis			REVIEWING TAS	and hav been	per ex	828.00			
	24/07/12	Lindsey Davids			LONGSIN DVD'S	NAT DELL MOD	DEL IN	120.00	4,656,412.64		
	24/07/12	Davies Plumbir			CLEAR BLOCKED	T037H 106	Almerov	291.46	4.656,532.64		
	24/07/12	Deane Apparel	ng a scatniayi	174	Sandra Hartley		Contra	1,329.95	4,656,824.12		
	24/07/12	Deb Foster Arc	risens local call		ARCHAEOLOGICA			655.96	4,658,154.07		
	24/07/12	Department of			DOC SHARE OF		etamer		4,658,810.03		
	24/07/12	Dischusters Li			DISC PROTECTO		ener c	85,142.00 479.26	4,743,952.03		
	24/07/12	Dison Automoti			REPAIR MITSUD		news.	394.30	4,744,431.29		
	24/07/12	Double Good Lt			IMPORTS etc	IONE SKETUN	- Nava :	768.55	4,744,825.59		
	24/07/12	Downer New Zea	87		KRISTA WORDAY	1010H 5085	er car		4,745,594.14		
	26/07/12	Tr Charles Soc			ASSESSMENT OF			1,840.00	4.747,434.14		
	24/07/12	Driver Safety	7 5 476000000000000000000000000000000000000		ADDISONNEL OF	NUMBER OF SE	and KD	5,002.50	4,747,544.66		
	24/07/12	DEE (NZ) Limit							4,752,947.16		
	24/07/12	Duke & Cooke I			ASSESSMENT ec	25		1.569.75	4,754,241.90		
	24/07/12	Dusty Diggers			MAPUA WHARF			5,303.19	4,759,545.09		
	24/07/12	Eagle Technolo		ted	SERVICE ACRES	www.cuppee		57.50			
	24/07/12	Khuco MZ Limit		incin.	RENEW RICH ON			86.62	4,759,602.59		
	24/07/12	Economos			EXPERT CAUCUS			4,073.30	6,761,762.51		
	24/07/12	Elgas Limited			ANNUAL SERVICE		una 20	102.35	4,763,864.86		
	24/07/12	Energy & Techn	steal Reputees	Limited		s Causas		276.00	4,764,140.86		
	24/07/12	ENVOC			TIPPING BUCKE	8		9,939.45	4,774,080.31		
	24/07/12	Poviro WW Lini	har		CONSULTANT SE			531.30	4,774,611.61		
	24/07/12	Envirolink			NATER LEVEL M			1,207.50	4,775,819.11		
	34/07/12	EnviroNante			REFUSE COLLEC			158.13	4,775,977.24		
	24/07/12	Renat & Young	Transaction A	duianne			omey c	3,076.46	4,779,055.70		
4.750,727.0	24/07/12	ET Engineering		av.acry	THE WELDING O		eners a	152.09	4,779,207.79		
	24/07/12	Event Audio	g distress		LIGHTING HIRE		22 /11	136.00	4,779,345.79		
	24/07/12	Express Course	ere Limited		POSTAGE etc	100 21 MIL		383.61	4,779,729.40		
	24/97/12	Eziweh Limited			MONIBLY WES S	ASPING PER		25.51	4,779,754.91		
	24/07/12	Pairlax New Zo			PAPER sto			616.26	4,780,371.19		
	24/07/12	Fansolow Bell			JEANETTE HOWE	atra		4,002.00	4,784,373.19		
	24/07/13	PPP Nelson Mar		1.04	MOT REC CENTR			978.94	4,785,352.13		
	24/07/12	Pirewise Servi		200	SITE/CERTIFIC			655.52	4,786,007.65		
	24/07/12	Pirst Aid Ser			etc	11100 000		242.08	4,786,249.73		
	24/07/12	First Security		en the	MOBILE PATROL	S JUNE 112	ete	631.98	4,786,881.71		
	24/07/12	Fish & Game No		LD LLU	PRESH WATER A			4,571.04	4,791,452.75		
	24/07/12	Flagnakere	ow sepining		FLAC POLE MOU		rusta	1,171.74	4,792,624.49		
	24/07/12	Plash Electric	nol Limited		FLACTICAL UPG			789.42	4,793,413.91		
	24/07/12	Fleetphone Lin			MONTHLY CHARG		o general				
98979	24/01/12	Areachmone Pil	mrea.		ACCURAGE CHARGE	a sex sadio	SDRAT	1,133.99	4,794,547.90		

MagiQ C	reditors	Tamran District	Page No 8				
Schedul	e Of Expendit	ure July 12 Perio	d Ending 31 JUL 12		Run Time	2/05/12	11/
CQ No	Date	Norma	Purchase	Amount	Total		
	26/07/12	Fletcher Distribution Limited	MATERIALS	144.66	4,794,691.90		
	24/97/12	Fletcher Wautier Moore	LEGAL COSTS, JUN 12 etc	75,271.07	4,869,963.05		
	24/07/12	Fluro PK Limited	SAFETY VESTS	6,612.50	1,876,575.55		
68683	24/07/12	Pramedraft Furniture Limited	TABLE	392.12	4,876,967.67		
	24/07/12	Fresh Choice Takaka	OFFICE SUPPLIES	31.32	4,876,998.99		
	24/07/12	Fuli Kerox Finance Limited	OPERATING LEASE etc	3,444.25	4,880,443.24		
68686	24/07/12	Fuji Xerox NZ Limited	PRINTING CHARGES etc	39,048.42	4,919,491.66		
68687	24/07/12	Fujitsu New Zealand Ltd		11,465.12	4,930,956.78		
88888	25/07/12	09 Weekly	ADVERTISING COMPOSTING/ECOPEST	1,617.38	4,532,574.16		
68689	24/07/12	Gen-i	REPAIR FAULT etc	63,627.45	4,996,201.65		
68690	24/07/12	Geographic Business Solutions	SUPPORT WORK	1,610.00	4,997,811.69		
68691	24/07/12	Geoscience Society Of MZ	TOC JOSEPH THOMAS	80.00	4,997,891.65		
68692	24/07/12	Gilborco (ME)	WEIGHBRIDGE AT REC	1,106.53	4,998,998.58		
68693	24/07/12	Golden Bay Coachlines Limited	5TH MAY ECHO TOUR BUE AND DRIV	494.50	4,999,493.00		
68694	24/07/12	Golden Bay Community Workers Incor	P ASSISTANCE W BOREDON BUSTERS P	1,644.87	5,001,137.95		
68695	24/07/12	Golden Bay Garden Centre	PLOMEKS etc	334.00	5,001,271.95		
68696	24/07/12	Golden Bay Hammer Hardware	COMPOST BIN VOUCHERS MAY/JUNE	96.00	5,001,367.95		
68697	24/07/12	Colden Bay 21umbing Services	WATER PUMP REPAIRS etc	1,729.95	5,003,097.90		
68698	24/07/12	Golden Bay Promotions Assn	RHIMBURSEMENT FOR REPAIR OF MA	475.71	5,003,573.61		
68699	24/07/12	Golden Bay Rubbish	BIN COLLECTION etc	546.00	5,004,115.61		
68700	24/07/12	Goldpine Industries Limited		5.429.24	5,009,548.85		
68701	24/07/12	Goodman Tavendale Reid Law	WAIMER WATER AUGMENTATION COMM	12,340.00	5,021,888.85		
68702	24/07/12	Graeme Horsley Limited	VVCL -TDC	11,500.00	5,033,388.85		
68703	24/07/12	GSW Supplycorp Limited	OSB MEMBERSHIP PES	2,530.00	5,035,918.85		
68704	24/07/12	Hamish Stuart Transport	TRANSPORT COSTS etc	318.95	5,035,237.80		
68705	24/07/12	Harper Entertainment Distribution	S BOOKS etc	20.14	5,036,257.94		
68706	24/07/12	Marte Meadow Fresh Distributors Lt	d MILK etc	931.52	5,037,189.46		
66707	24/07/12	Haven Notons Ltd	SERVICE FOR REGO GAR365	354.07	5,037,543.53		
68708	24/07/12	Hays Plumbing Services Limited	REPAIR LEAK NOT MUSEUM std	653 65	5,038,197.18		
68709	24/07/12	Hax Subs Certification Ltd	INSPECT LPG FACILITIES	370.30	5,039,567.48		
66710	24/07/12	Higgins Contracting Nelson Limited	CONSTRUCT PENCES AT GIBBS VALL	920.00	5,039,487.48		
66711	24/07/12	Hirequip Limited	OKDEKANAUL MOCORACHI	172.50	5,039,659.98		
	24/07/12	Hoare Research Software Ltd	STATISTICA	2,524.25	5,042,184.23		
	24/07/12	Hockley Brothers Contracting Ltd	DRY HIRE EXCAVATOR FOR BMX TRA	211.60	5.042.395.03		
	24/07/12	Nope Recreation Reserve	HATT RIKE DAME 2012	833.00	5,043,228.83		
	24/07/12	Hunes Pipeline Systems	MATERIALS	128.55	5,043,397.39		
	24/07/12	HYPE GE	HYPE OF THE TARMAN BAND TOUR	2,548.40	5,045,905.79		
	24/07/12	ideal Electrical Suppliers	MATERIALS	141.50	5,046,047.29		
	24/00/12	IDS Limited	DTIMS LICENCE 2012/13	7,935.00	5,053,962.29		
	24/07/12	IMB Construction Limited	ROOF REPAIRS AT RECYCLING CENT	775.55	5,054,757.88		
	24/07/12	Impressions	HANDS ON CRAFT	83.80	5.054.041.60		
	24/07/12	Independent Kerb & Congrete (2004)		33,603.10	5,088,644.78		
	24/07/12	Industrial Marine Electrical	RABBIT ISLAND WWPS MOTHLY CHAR	1,013.15	5,085,657.93		
	24/07/12	Instinct Furniture NZ Ltd	WOW MULTI MEDIA CD/DVD DISPLAY	2,265.50	5,091,523.43		
		Integrated Technology Solutions Lt IQuest (NZ) Limited		00.50	9,092,003.93		
	24/07/12	Trigation New Scaland Inc	MATERIALS etc 977 IRRIGATOR USER GROUP	2,300.00	5,100,813.63		
	24/07/12	Irving Smith Jack Architects Ltd	MAPUA WATERFRONT PARK	2,072.55			
	24/97/12	Isthmus Landscape Architecture	ARCHITECTURAL SERVICES JIME 20		5,105,186.18		
	24/07/12	James Cook	ACCOMPDATION	196.00	5.133,090.00		
	24/97/12	James Cook James Bathgate Design	MOT FORESHORE WALK DECKS RESER	830.87	5,134,123.55		
95739	-4/-//14	Awres Saendarn Sassân	THE PURPOSED AND DEUTS RESER	020.07	314341443122		

MagiQ C	reditors	Tauman District	Page No 9				
Schedul	e of Expendic	ure July 12 Period	Ending 31 JUL 12		Run Time	2/08/12	11/
CO No	Date	Name		2500000			
	24/07/12	Jedex Limited	Purchase	Amount	Total		
3000000	24/07/12	Jerram Tocker Baron Architecta	IMSPECTION OF QUARRY AND REPOR	339.25	5,134,462.80		
68733	24/07/12	JZ Eventa Limited	ARCHITECT FEES NOT LIBRARY	7,327.33	5,141,790.13		
	24/97/12	Marteport Helson	SARVICES FOR BCDFE67 2012	3,537.12	5,145,327.25		
	24/07/12	Ken Whitnall Electrical	USE OF KARTSPORT NELSON TRACK	600.00	5,145,927.25		
	34/07/12	Kenexa	RESET CIRCUIT BREAKER AND	29.90	9,145,957.15		
	24/07/12	Alan G Kilgour	LIME PARTY M.V.	0.251.25	5,154,208.40		
	24/07/12	Kina Cliffs Limited	MONTHLY RETAINER FOR JUNE 2012	759.00	5,154,967.40		
	24/07/12	XXXIII Consulting Ltd	SCHOOL SELECTION FOR DONE 2012	287.50	5,155,254.90		
	24/07/12	XS Consultancy Ltd (Xelvin Data Sys	TOWN CITROST	5,604.01	5,160,858.91		
	24/07/12	Land Information New Sealand	LANDONLINE/ LICENSING FEE etc	258.75	5,151,117.65		
	24/07/12	Landcare Research NS Limited		1,063.00	5,162,180.66		
	24/07/12	Lonpac Limited	CONTINUTION TO UPPER NOT etc	18,486.25	5,180,666.91		
	24/07/12	Leser Electrical Golden Bay	HOULT VALLEY RD	2,238.50	5,182,905.41		
	24/07/12	Laxers Educ	SUPPLY BULES etc	146.05	5,183,051.46		
	24/07/12	Nick Ledgard	MAINTENANCE CONTRACT JUNE	352.94	5,183,404.40		
	24/07/12		FEILD INSPECTION AND REPORT	2,500.00	5,165,904.40		
	24/07/12	Lifestyle Hire 2007 Limited Lift Solutions Limited	PORTALOO WEEKLY HIRE etc	969.27	5,186,853.67		
	24/07/12		LIFT MAINTENENCS	2,260.90	5,169,114.57		
	24/07/12	Mincoln University	K HUGHRY NATIVE FISH RPT TAGMA	4,085.38	5,193,199.95		
	24/07/12	Local Severement New Zealand	SERVICES etc	944.42	5,194,104,37		
	24/07/12		ANNUAL CONTRIBUTION TO MAYORS	6,104.35	5,198,248.72		
	24/07/12	Local Government Online Limited	ecc	1,826.20	5,200,074.92		
	24/07/12	Lyndsay Distributors 1977 Ltd (in 1		527.40	5,200,602.32		
	24/07/12	Mainfreight Limited Maritime New Zealand	PREIGHT	131.04	5,200,733.1€		
	24/07/12		INSTALL MAPUA AIDS TO MAVIGATI	1,077.46	5,201,610.62		
	24/07/12	Marketing Essentials Limited		101.20	5,201,912.02		
	24/07/12	Marlborough District Council Mostertrade Limited	DEPOSIT ON ROTOITI MUI	6,900.00	5,208,812.02		
	24/07/12	McCrees Blinds & Screens	MATERIALS	41.16	5,208,653.18		
	34/97/12	McIndoe Urban Limited	FIX DOG STAND	45.00	5,208,898.18		
	24/07/12	Media Monitors Limited	RICH TWN CENTRE REVITALISATION PRESS CLIP/ EMAIL DELIVERY	3,229.92	5,212,128.10		
	24/07/12	ANGERS AND THE SECOND S		225.16	5,212,353.36		
	24/07/12	Mediaworks Radio Feleun Mediab South Limited	ADVERTISING CONTRACT etc	3,336,71	5,215,689.99		
	24/07/12		commence commence as fee consequence	32.44	5,215,722.43		
	24/07/12	Morcantile Gazette Marketing Limite Meridian Energy Limited		59.50	5,215,781.93		
	24/07/12	Meteorological Service NZ Limited	TOC STREET LIGHTS etc	95,092.96	5,316,874.65		
	26/37/12	Miles of Food Cafe	LAND MANAGEMENT MUFFING BOOK OUTE	152.36	5,311,027.27		
	26/07/12	Ministry of Justice	(1949)	112.50	5,311,139.77		
	24/07/12		DISTIRCT LICENSING AGENCY PEES	2,122.28	5,313,262.05		
	24/07/12	Nitra 10 Maga Meleon	FI.OWERS etc	651.60	5,313,913.65		
	24/07/12	Modica Group Limited (One Squared) Morrison Low & Associates Lod	PROJECT OMESQUARED ISP BILLING REVIEW OF PROFESSIONAL SERVICE	80.44	5,313,994.09		
	24/07/12	Notueka High School Board of Truste		24,084.45	5,338,078.54		
	26/07/12	- 19차 전 경쟁 경쟁 1942 (독리 등 시 트리스 (그리스 (프리스 (프리스 (프리스 (프리스 (프리스))))		1,150.00	5,335,228.54		
	26/07/12	Mount Compbell Networks Limited Murchison Transport Limited	MONTHLY SIYE FEES etc	5,600.01	5,344,917.35		
	24/07/12	NKH New Zealand Limited	WEIGHBRIDGE CHARGES &tc HOADING PROJECTS	2,300.00	5,345,126.65		
	26/07/12	Napier Computer Systems			5.347,426.65		
	24/07/12	National Consultants Ltd	TECHNICIAN SUPPORT etc	3,460.67	5,350,887.32		
	24/07/12	National Research Bureau Limited	FIRE ENGINEERING PROFESSIONAL	1,725.00	5,352,612,32		
	74/07/12		COMMUNITRAS SURVEY	28,520.00	5.301.132.32		
	24/07/12	Mcil Quiglay and Associates Limited Melmac		22,798.75	5,403,931.67		
	24/97/12	Nelson A & P Association	COMMUNITY PLANTING HIGGS RD AL	9,896.19	5,413,627.26		
65781	44/9//12	WATHOUT W P & WHROCISETOD	AMMUNI, LEASE	7,185.20	5,421,012.46		

MagiQ 0	Creditors	87	Tasman Die	strict			Page No	10	102			
8chedul	e Of Expendi	ture	July	12	Period	Ending	31 JUL 13			Run Time	2/08/12	11/
CO No	Date	Name				Thursdan	201		1555000	5245550		
	24/97/12		Prori vonna	nt Centre		Purchas	DUCATION SERVI		Amount	Total		
65783	24/07/12		Events	are contacts			ROMOTION SITE		2,778.20	5,423,790.66		
0.000	24/97/12			many Limit		NUS SHE		ecc	330.00	5,424,120.66		
	24/07/12			1 Society					247.85	5,424,368.55		
68786				ten Associ			HISTORICAL SOC SCHOOLS DREEKH		12.00	5,424,380.55		
68787			Regional		arcaga.		TASKAN CONNECT		124.76	5,424,505.31		
1000000	24/07/12			with Worker			EVELOPMENT TRA		11,500.00	5,436,005.31		
68769	24/07/12		Tyre Cent				TRAILER AND MA		4,720.00	5,436,043.31		
	24/07/12		Monkly Ld				ER AWARENESS W			5,440,765.31		
	24/07/12			cations Lt	d		CCRSSORIES	DER SLYSE	341.55 208.87	5,441,105.86		
68792	24/07/12	Nelspe					CCESSORIES etc			5,441,315.83		
68793		100 100 100	k Tasman				TONT CHARGES		866.97	5,442,180.80		
	24/07/12		aland Post				SERVICES etc		9,338.20	5,451,519.00		
68795			ns Davidso				USTRIAL WATER	Herne	6,410.35	5,457,929.35		
	24/07/12		etrument				ONT SUBDIVISIO		8,625.00	5,666,854.35		
	24/07/12	Hoel L		Dell'A VIVIOR			WE FOR 1/548 0		11,873.26	5,480,427.61		
68758	24/07/12			el & Mache	mical Tes		MPLETED AT ASB		1,094.88	5,481,522.49		
68799			North	U.A. W. DOCTAL	may be		REITY ADVICE A			5,498,066.13		
	24/07/12		er Limite	-			WOOD CAMP PETE		6,537.45	5,501,703.58		
	24/07/12		Blectric				ELECTRICAL FAU		62.01	5,501,765.59		
68802					et Groons		TY GRANTS RATE		2,300.00	5,502,413.00		
	24/07/12		rological		ar stoupe		PTION NZHS 201		70.00			
58804			ty Limite				GEAR etc	*/ 1.3	\$97.74	5.504.783.00		
	24/07/12			cal Govt N	tananara		TO ISP SEMINA		672.75	5,505,380.74		
	24/07/12		seport Age		mmadaro		EN ST. EX RAIL			5,506,053.49		
	24/07/12	NZRA	opers rate	LLC Y			AVLOVA 2012 et		1,196.00	5,508,468.21		
	24/07/12	office	ture:			MATERIA		iii	11,779.89	5,509,664.21		
	24/07/12	Offices	101166				ISPLAY CHAIR e	te	437.92	5,521,682.02		
68810			Security	Services			FICE MAINTINAM		98.21	5,521,980.23		
68811		Opus					Y SCORMWATER M	Termine with	5,820.15	5,527,800.38		
68812	24/07/12	Option In	ternation	al Consult	ante Ltd		CONTRACTS		1,525.65	5,529,326.03		
68813		- 100 PM (100)	Corporate				ETEADMAN ACCOM	MCDATION	10,497.49	5,539,823.52		
68814	24/07/12	Pockag:	ing House			TOTLET			136.93	5,539,950.44		
69815	24/07/12	Page a	Blackmore			BOOKS e	to		5,683.49	5,545,633.93		
68815	24/07/12	Paper 1	lus Motue	ka			DOKINION		34.40	5,545,668.33		
68817	24/07/12	Paper :	lus The H	a11		TALES A	S LISTED etc		3,367.63	5,549,035,96		
68818	24/07/12	Parkeis	ie Motels			мосоммо	DATION ROBB BE	T.L	144.00	5,549,179.96		
65819	24/07/12	Urmula	Pannl			AURTAL	SPRAYING APPLI	CATION RE	1,710.00	5.550.889.96		
68820	24/09/12	Penzece	New Zeal	and Limite	d	BOOKS e			141.74	5,581,033.70		
69821	24/07/12	PF Clas	n Linited			07161 2	DC RABBIT ISLA	ND etc	38,655.92	5,589,689.62		
68322	24/07/12	PGG ME	ighteon La	mited		ORDER N	0 37189 euc		424.10	5,590,113.72		
69823	24/07/12	Pionee	Motels C	ollingwood		ACCOMMO	DATION FORS AD	ULTS	120.00	5,590,233.72		
68824	24/07/12	Pipswor	x 2007 Li	mited		MACERIA	L9		40.73	5,590,274.45		
68825	24/07/12	Piet &	Moore			ROAD WI	DENING 428 LOW	SER QUIERN	695.20	5,590,769.65		
68825	24/07/12	Pohara	Beach Box	ting Club		OFFICE	RENTAL HARBOUR	MASTER	2,392.00	5,593,161.65		
68827	24/07/12	Pools.	Span & Es	sentials		BUNDEAL	SQUARE MAINTE	NECE etc	779.20	5,593,940.85		
68928	24/07/12	Port N	eleon Mid			PILOT B	OAT RIRE		465.75	5,594,496.60		
68829	24/07/12	Port-A	Loo Nelso	n Limited		MOT BOA	T DAMP etc		874.00	5,595,280.60		
58830	24/07/12	Portsi	ie Auto Ce	ntre Ltd		WOF FOR	TRAILER REGO:	91337	101.95	5,595,382.55		
58831	24/07/12	Powerp	ay Enterp	ricce Lini	ted	LABOUR	- CEEK BIRE		30.00	5,595,412.55		
68832	24/07/12	Printh	nese			MOD CAN	ES AND BOSES I	SSUE 72 e	27,973.15	5,623,385.70		

Mag10 C	reditors	Taosan Dis	trict	Page No 11				
Schedul	e Of Expendit	ure July	12 Period	Ending 31 JUL 12		Run Time	2/08/12	11/
CQ No	Date	Name		Purchase	Amount	Total		
68833	24/07/12	Process Software	(NE) Limited	INBOL TAG BERVER	10,101.44	5,637,527.14		
68834	24/07/12	Programmed Meint	enance Services (92)	REPAINT POOL (JIM FRAYER) etc	21,006.96	5,658,534.10		
69935	24/07/12	ProjectPartner.c		CARS CREATED IN TRIFECTA 73	845.25	5,659,379,35		
68835	24/07/12	Otech Data System	ns Limited	WEERLY MAINTENANCE JUNE 2012	e50.00	5,659,839.35		
68837	24/07/12	Quality Equipmen	t South Island	MATERIALS etc	475.33	5,660,314.68		
63338	24/07/12	R & R Consulting	(NE) Ltd	TOC RESERVES STRATEGY AND POLI	920.00	5,661,234.68		
68839	21/07/12	Roge Noise Audio		PRODUCTION HIRE FOR TASHAN BAN	414.00	5,661,648,66		
69949	24/07/12	RAMM Software Li	nitei	RAMM HOSTING SERVICE FEE	132.25	5,661,780.93		
68841	24/07/12	MDT Pacific Limi	ted	RICHMOND OFFICE EXTENSION end	17,005.46	5,678,786.39		
68842	24/07/12	Redrox Architect	e Limited	TDC RICHMOND OFFICE etc	9,905.81	5,688,692.20		
69943	24/07/22	Rentokil Initial	1.td	HYGIENE SERVICES etc	19,425.66	5,708,117.86		
68844	24/07/12	Richmond Equipmen	nt 2011	MATERIALS	54.50	5,708,172.36		
68945	24/07/12	Richmond Fresh C	hoice	GROCERIES FOR TASMAN BAND TOUR	\$50.03	5,706,722.39		
58845	24/07/12	Richmond Glass D	o Ltd.	REGLAZE WINDOWS	132.57	5,706,854.96		
68847	21/07/12	Richrond Locks &	Alagan	LOCKS, KEYS AND ENGRAVING ecc	1,294.10	5,710,149.06		
69848	24/07/12	Richmond Pak'nSa	ve	TOILET PAPER etc	245.32	5,710,394.36		
68849	24/07/12	Richmond Service	Lane	SERVICE etc	2,123.20	5,712,517.58		
63850	24/07/12	Roadsafe Motorcy	cle Riding Techniqu	RIDER TRAINING COURSE etc	2,990.00	5.715,507.50		
69851	24/07/12	Riwaka Garage Li	mited.	REMOVE CAR FROM ROADSIDE TO PA	109.31	5,715,616.89		
63352	24/07/12	RJ Cooke Motore	Limited	TRACTOR FR LOADER ete	454.25	5,716,071,14		
68853	24/07/12	8.7 Hill Laborato	riem Limited	SAMPLE: GROUND MATER	3,213.68	5,719,284.82		
69854	24/07/12	Road Controlling	Authorities Forum	FORUM SUBSCRIPTIONS	1,437.50	5,780,782.32		
58835	24/07/22	Robert Lewie Lan	decape	CNE-OFF JOBS etc	14,505.82	5,735,300.14		
63856	24/07/12	Robin Simpson De	sign Limited	NOC TOO JOINT URBAN DESIGN REV	943.23	5,736,251.37		
69857	24/07/12	Rotary Club of M	otueka	REMOVING XMAS BANNERS/LIGHTS	1,459.07	5,737,710.44		
68858	24/07/12	Roral & Industri	al Equipment	MATERIALS	150.50	5,737,860,94		
	24/07/12	Rural Fire Metwo		FILE APPLIANCE etc	3,426.17	5,741,287.11		
58860	24/07/12	Rural Property H		SUPPLY RAPID NUMBER PLATES	173.07	5,741,460.18		
68861		Rzoska Electrica		REFAIR KIT AND FREIGHT	280.95	5,741,741.13		
68862	24/67/12	Sale & Sound Lim		SECURITY CAMERA UPGRADE oto	5,723.54	5,747,464.97		
	24/07/12		le Transport Assoc		345.00	5,747,809.97		
58854	24/07/13	Satellite Networ		DEF AEKIAL	80.00	5,747,889.97		
68865		SEL Croup Limite	d	N BUS CONCESSION TICKE'S	583.50	5,748,473.47		
	24/07/12	SCION	2005000	MEMBERSHIP, J THOMAS	775.25	5,749,249.72		
68867	24/07/12	Sepclean Liquid		DISPOSAL OF STOCK EPPLIEST	2,688.01	5,751,937.73		
	24/07/12	808 New Realand	Limited	ANNUAL BUILDING INSPECTION etc	575.00	5,752,512.73		
		Sicon Limited		MOT AERODROME CARPARE etc	12,794.35	5,765,307.00		
	24/07/12	Sicon Limited Sicon Limited		TIDY SECTION - 17 NORTH ST MOT BRIGHTWATER MESERVOIR PLANTING	521.30	5,765,828.38		
68872	24/07/12	Signs n Graphix	* last tract	ROAD SAFETY SIGNAGE etc	2,830.52	5,778,410.19		
	24/07/12	Silent One Limit		ANNUAL SOFWARE SUBSCRIPTION at	15, 590.75	5,797,231.46		
	24/07/12	Simpson Grierson	270	RATES RESOLUTION 06/07	1,656.00	5.798.887.46		
	24/07/12	SMX Limited		IMBOUND/OUTBOUND SCRUBBING	322.00	5,799,209.46		
	24/07/12		Technologies Ltd	and the same of the same of	7,008.45	5,806,217.91		
	24/07/12	Sollys Freight ([[20][[[] [[] [[] [] [] [[] [] [] [] [] [] [PLOOD CLEANUP etc	7,167.26	5,813,385.17		
	24/07/12	South Island Ser		LOOK TWICE GAPE A LIFE VESTS	805.00	5,814,190.17		
	24/07/12		edicalCare Society	SUBSIDISED. JULY 2012	10,475.53	5,824,665.70		
	24/07/12	Speedy Signs Wel		K HORDAY ROAD SAFETY	961.40	5,825,627.10		
	24/07/12	Strategic Pay Li		MARKET REPORT FOR GROUP MANAGE	1,045.35	5,826,672.45		
	24/07/12	Sturrock & Green		ASB POOL / MAIN POOL REPRIGERA	1,072.30	5,627,744.83		
	24/07/12		Services Helson	MAIN OFFICE MONTHLY CLEAN etc	17,525.33	5,845,270.16		

MagiQ C	reditors	7aanan ⊃i	strict			Page No 12				
Schedul	e Of Expendi	cure July	13	Period	Ending 31	JUL 12	355	Run Time	2/08/12	11/
CQ No	Date	Nape			Purchase					
2000	24/07/12	Sunset Valley V	ingward Lintre	at .	-5374 60 10 75 - 11	RESERVES PLANNING	Amount	Total		
68885	24/07/12	Takaka Fresh Ch			PAPER TOWLS	0.00	3.259.56	5,848,529.72		
	24/07/12	Takaka Voluntee				NATER FOR MONTH OF C	3,080.00	5,848,555.30		
	24/07/12	Take Note Motive	100		GIFT CARDS		223.98	5,651,635.30		
68888	24/07/12	Take Note Takak			STATIONARY		82.76	5,851,942.04		
	24/07/12	Talley's Group				PORT TARAKOHE MAY	7.857.60	5,059,790.64		
68890	24/07/12	Tane's Tree Tru			SUBSCRIPTIO		45.00	5,919,844.64		
68891	24/07/12	Taranaki Region	al Council			PS BETWEEN COUNCILS	1.300.00	5,861,144.64		
68892	24/07/12	Tasbay Security				KOLS & NIGHT PATROLL	1,029.14	5,862,173.78		
68893	24/07/12	Tassan Broadcas			THE JAM etc		690.00	5,862,863.78		
68894	24/07/12	Tasman Consults	C115 C105			OF HALL 184 MAIN RD	201.13	5,863,067.91		
68895	24/07/12	Tasman Crop Pro		44	PRST CONTRO		102.55	5,963,170.57		
68896	24/07/12	Tassan Leisure		55 j		ENT FOR REPAIRS SEC	6,609.05	5,869,779.61		
	24/07/12	Tasman Leisure				AQUATIC CENTRE JUL	26,823.41	5,896,603.06		
	24/07/12	Tagman Projects				BUILDINGS RESCOF e	1,840.00	5,898,443.04		
	24/07/12	Tasmon Regional				THE MANAGEMENT COST	15,480.63	5,913,923.67		
	24/07/12	Yasman Whitewar	발견되었다면 제휴 2000년			HOUSE REPAIRS	135.40	5,910,059.07		
	24/07/12	TaxTeam Limited				TAXATION POLICIES	1,552.50	5,915,611,57		
	24/07/12	Taylors Contrac	ting Limited			AND MAY etc	51,465.43	5,967,050.00		
	24/07/12	Telecom New Zea.			MOT PEONE F		1,645.94	5,968,703.94		
	24/07/12	Telfer Young (M				AD CONTRIBUTION etc	4,508.00	8,973,211.94		
	24/07/12	TenderLink.com				O SWIFTFURE ST etc	379.50	5,973,591.44		
	24/07/12	The Apple Suoys				SCUR AND MATERIALS	6,077.00	5,979,668.44		
68907	24/07/12	The Environthoo				nts resources	4,500.00	5,984,268.44		
68908	24/67/12	The Guardian No	мирарет		PUBLIC NOTE	CES	3,017.60	5,987,286.04		
68909	24/07/12	The Internet Ki		Ltd		HERS, NATCH 20502	60.00	5,987,346.04		
68910	24/01/13	The Junction Ho			ACCOMMODATE		99.00	5,907,445.04		
58911	24/07/12	The Lawlens Edg	e Ltd		TOP OF THE	SCOTH MARINE BIOSEC	5,503.53	5,991,053.71		
68912	24/07/12	The Leaf Company	y Ltd		TRACTOR MOV	STRIP SKATEPARK MO	57.50	5,994,111.22		
58913	24/07/12	The Library Sup	ply Co Limited		CD'S etc		1,684.42	5,995,795.64		
68914	24/07/12	The Magazine Ma	rketing Co Lim	ited	COMICS		53.00	5,995,848.64		
68915	24/07/12	The Mational Bur	siness Keview		KEKEW MAGS		475.00	5,996,323.64		
68915	24/07/12	the pacific net	Limited		WINAX METEC	HEAVY	201.59	5,996,605.33		
68917	24/07/12	The Property Gr	oop Limited		TASMAN VIEW	RD ReJ ALLISON etc	29,031.42	6,025,636.75		
68918	24/07/12	The Rural Servi	ce Centre		MATERIALS C	RDER NO 3 atc	1,458.30	6,027,095.05		
68919	24/07/12	The Warehouse			COMPOST/WOR	M BIN	30.00	6,027,125.05		
68920	24/07/32	The Wholeneal T	cading Company	Ltd	ECO-FEST CA	TERING	90.00	6,027,215.05		
68921	24/07/12	Theatrelight Ne	w Zealand		PORTABLE PA	ICK.	2,180.11	6,029,395.16		
68922	24/07/12	Think Water Tas	man Bay		PUMP TRACK		173.03	6,029,568.19		
68923	24/07/12	Thirkettle Nurs	eries		SEEDLINGS :	tte.	179.41	6,029,747.60		
68921	21/07/12	Tiakina Te Taia	Limited		CULTURAL AT	DIT MOT WASTEWATER	36,994.91	6,066,732.51		
68925	24/07/12	ritoki Eursery			VLANZS etc		15,781.59	6,082,514.10		
68926	24/07/12	TNL Freighting			BIRD SCARED	MELSON AVIATION	41.46	6,002,595.56		
65927	24/07/12	Tonkin & Taylor	Limited		IWAP JACKET	T IS JUNE 2012 etc	19,016.62	6,101,572.18		
68928	34/07/13	Total Print Sol	utions				2,689.50	6,104,261.68		
68929	24/07/12	Yourism Melson	Passan Ltd		MATER PUMP	PUBLIC TOILETS PONE	276.00	6,104,537.69		
68930	24/07/12	Tourism Transpor	rt Limited		TRAVEL		36.00	6,104,573.68		
69931	24/07/12	Yown & Around St	ubbish		BIN HIRE		30.00	6,104,603.68		
58932	24/07/22	Transpacific Was	ste Management		WEEKLY P/CE	•	373.97	5,104,977.65		
68933	24/07/17	Transport & Mar	ine Covers		REPAIR BOAT	COVER	207.50	5,105,265.15		
68934	24/07/12	Treescape			CAK TREE LO	WER QUEEN ST etc	8,067.25	5,113,332.40		

Magig C	reditore	7	ashan Dis	trict			Page No 13				
Schedul	e of Expendie	ore	July	12	Period	Knding	31 JUL 12		Run Time	2/08/12	11/
CO No	Date	Name				Purchase		Amount			
	21/07/12	10.00	1 Limited				RS OFFICE WWC LEAKING -		Total		
	24/07/12		roft Larg			BOOKS e		2,742.76	6,116,075.16		
68937	24/07/12	Village		W/W/W/W/		SAVOURI		2,185.58	6,118,260.74		
	24/07/12	Vodaton					MILL etc	195.30 2,675.90	5,118,366.04		
68939	24/07/12		Riechrica	1 144			FIRE ALARM SERVICE etc		6,121,041.94		
	24/07/32		Print Lim	3 (1) (2)			SAGEMENT BOOKLET etc	2,089.51	6.123,131,45		
	24/07/12			o Committe			MI SERVICES JULY 2012	3,332.70	6,126,464.15		
68962	24/07/12		Weekly Li		E)		WAIMEA WEEKLY	304.75	6,149,090,40		
68943	24/07/12		District				S MANAGERS MEETING	146.90	6,149,542.05		
68944	34/07/12			Institute	NE IDO		TE MEMBERSHIP	776.25	6,150,318.30		
68945	24/07/12		2000	ub Limited		воска		123.93	6,150,442.23		
68946	24/07/12		11s 2011 I			BOOKS e	ta	1,333.29	6,151,775.52		
68947	24/07/12	Wilkins	& Field	Mitre 10 M	otueka	MATERIA		256.68	6,152,032.20		
68948	24/97/12	Wormaild					SURVEY etc	1,530.21	6,153,562.41		
68949	24/07/12	wriggle	Limited				COASTAL RISK ASSESSMENT		6,108,062.41		
68950	24/07/12	Yellow	Pages Gro	up Limited			BAYS 12 YELLOW/WHITE	8,843.50	6,196,905.91		
68951	24/07/12	Zeacon.	Limited				MAINTENANCE FEE	1,007.00	6,197,912.91		
68952	24/07/12	Zintel	Cogent Li	mited		SERVICE	70R JULY 2012 etc	1,219.00	6,199,131.91		
68953	24/07/12	Anchoxa	ge Pantos	os Linited		MAPUA W	HART PONTOON etc	148,488.73	6,347,620.64		
6895¢	24/07/12	Scleen	City Coun	cil		NESSU M	OWTHLY CONTRIBUTION etc.		6,780,930.24		
68955	24/07/12	Sicon L	inited				CLADM, CLOWE 2012 etc	449,446.36	7,200,376.60		
68956	27/07/12	Animal	Health Bo	ard Inc		TOC SHAP	RE VECTOR OPS, MAY 2012	19,166.67	9,919,843.39		
68957	27/07/12	Assoc o	f Local C	ovt Engine	ering NZ	MEMBERS	IID. J CUTHBERTSON etc	575.00	7,220,118.27		
68958	27/07/12	Sceph B	ovis			EXPENSE	CLAIM M/E 29/7/12	104.80	1,220,223.07		
66959	27/07/12	Kethnyn	Bunting			EXPENSE	CLAIM W/E 29/7/12	87.79	7,220,310.86		
68960	27/07/12	Rodert	Cant			EXPENSE	CLAIM W/B 29/7/12	115.00	9,226,425.86		
68961	27/07/12	Tania C	orbett			PREP 4	FACILITATION SERVICES é	446.00	7,220,865.86		
68962	27/07/12	Joanna	Cranness			EXPENSE	CLAIM M/B 29/7/12	40.00	7,220,905.86		
68963	27/07/12	Den Fos	ter Archa	eclogical		ARCHAEL	GICAL ASSESSMENT	1,080.54	7,221,986.40		
68964	27/07/12	Downer	New Zeals:	nd Limited		COMSSS,	JUNE 2012 etc	523,904.22	7,745,890.62		
68965	27/07/12	Dr Char	les Sedgw	ick		ARCHAELA	OCICAL MONITORING	6,248.86	7,752,139.46		
68966	27/07/12	Dry Cru	at Publis	hing & Pro	motion	General	Publicity Jul 2012 etc	27,799.24	7,779,938.73		
	27/07/12	Eileen				WATER R	NYES REFUND	145.70	7,780,084.42		
	27/07/12		New Zeal	and Ltd			WAIL, MAIN A/C	2,104.63	7,782,188.95		
	27/07/12		Alnatock				CLATH W/E 29/7/12	55.00	7,782,243.95		
	27/07/12	Kathy B			30		CLAIN W/E 29/7/12	115.00	7,782,350.95		
	27/07/12			nal Counci	1		DYTON, CONSULTANTS COST	3,348.98	7,785,707.93		
	27/07/12	Susan H	100			DOG REF		50.00	7,785,757.93		
	27/07/12		Huntley		900997		IXING SERVICES	420.00	7,786,177.93		
	27/07/12			orpeon Lin	ited		2012/2013	16,675.00	7,802,852.93		
	27/07/12		i O Ngahe:				D HILL IVY, 2012 FOLLOW		7,809,841.33		
	27/07/12						WTRIBUTION, 2012/2013	224,825.00	8,034,366.33		
	27/07/12			ity Risk P	001		CUTTORIN DUMBE POP	67.965.00	8,102,331.33		
	27/07/12	S E Dar	Beach Car			DOG REF	OVERFAID REPUSE FEE	292.11	8,102,623.44		
	27/07/12			tware Fty	Linited	LANG HAR		86,042.04	6,186,695.48		
	27/07/12			1978) Limi		MATNUT	BYRKAM WORK ALC	51,738.71	8,240,434.19		
	27/07/12		Reight Sp		100	RATES R		590.40	8,241,024.59		
	27/07/12			ing Limite	4		GROYNE REMOVAL	95,253.18	8,336,277.77		
	27/07/12			and Limite			TION SYSTEMS OCC	5,134.36	8,241,412.13		
	27/07/12	Ken Tod					ER SERVICES	2,199.50	8,343,611.71		
10-5550 9550		00000000	68					137,037,737,500,7	200120111200000		

Schedu)	c Of Expendi	ture July 12 Perio	f Ending 31 JUL 12		Run Time	2/08/12	11/
CO No	Date	Namo	Purchase	Anount	Total		
58986	27/07/12	Rod Wallace	CHARCOAL IDENTIFICATION	320.00	8,343,931.71		
68987	27/07/12	Andrew Meaver	EXPENSE CLAIM N/E 29/7/12 etc	49.50	8,343,980.21		
68988	27/07/12	MORE (NE) Led.	MAPUA WEARP WORK	5,068.50	8,349,028.71		
68989	27/07/12	Ken Wright	EXPENSE CLAIM W/E 29/7/12	58.00	0,349,086.71		
58990	27/07/12	NWH New Zealand Listed	UDN 461, JUNE 2012 and	1,094,765.37	9,443,853.08		
745395	3/07/12	8 4 C Vincent		330.00	9,444,183.08		
745409	3/07/12	Takaka Volunteer Fire Srigade	SUPPLY WATER PORT G/SAY	122-00-	9,444,061.08		
750583	31/07/12		PAY DECK Sthm Cross etc	5,290.72	9,450,351.80		
Nurber	Of Chaques -	691					

7.9 ACTION SHEET - CORPORATE SERVICES COMMITTEE 27 JUNE 2012

Information Only - No Decision Required

Report To: Corporate Services Committee

Meeting Date: 16 August 2012

Report Author: Valerie Gribble, Executive Assistant

File Reference:

REPORT SUMMARY

EXECUTIVE SUMMARY

The Action Items are attached from the 27 June 2012 Corporate Services Committee.

7.9 ACTION SHEET - CORPORATE SERVICES COMMITTEE 27 JUNE 2012

Information Only - No Decision Required

Report To: Corporate Services Committee

Meeting Date: 16 August 2012

Report Author: Valerie Gribble, Executive Assistant

File Reference:

Appendices

1. Action List - Corporate Services Committee 27 June 2012

67

Action Items - Full Council Meetings

Report Number Item	Minute / Action	Accountable Officer	Status
Meeting Date:27 June 2012			
FN12-06-06 Raising of Loan for Aotea Flats	CE and Corporate Services Manager request advances	LMcKenzie/M completed Staite	completed
FN12-06-08 Rates Remissions	Letters written to applicants	J Seatter	completed
FN12-06-09 Ipads for Councillors	Crs King, Edgar, Ensor trialling	S Greatrex	underway
FN12-06-10 Motueka Airport Development Plan Reserving right to hold submission hearing submissions	Reserving right to hold submission hearing	J Frater	Reporting to 16 August Corporate Services
FN12-06-12 Port Tarakohe exempt from requirements of a CCO	Process to have it exempt	B Grammer	completed

G:\Secretarial\Agendas\Corporate Services Committee\16 August 12\Action List from Corporate Services Committee.xlsx

9 CONFIDENTIAL SESSION

9.1 Procedural motion to exclude the public

The following motion is submitted for consideration:

THAT the public be excluded from the following part(s) of the proceedings of this meeting. The general subject of each matter to be considered while the public is excluded, the reason for passing this resolution in relation to each matter, and the specific grounds under section 48(1) of the Local Government Official Information and Meetings Act 1987 for the passing of this resolution follows.

This resolution is made in reliance on section 48(1)(a) of the Local Government Official Information and Meetings Act 1987 and the particular interest or interests protected by section 6 or section 7 of that Act which would be prejudiced by the holding of the whole or relevant part of the proceedings of the meeting in public, as follows:

9.1 Port Nelson Ltd Update

Reason for passing this resolution in relation to each matter	Particular interest(s) protected (where applicable)	Ground(s) under section 48(1) for the passing of this resolution
The public conduct of the part of the meeting would be likely to result in the disclosure of information for which good reason for withholding exists under section 7.	s7(2)(h) - The withholding of the information is necessary to enable the local authority to carry out, without prejudice or disadvantage, commercial activities.	s48(1)(a) The public conduct of the part of the meeting would be likely to result in the disclosure of information for which good reason for withholding exists under section 7.

9.2 Human Resources Update Report

ina man recourses opaate report			
Reason for passing this resolution in relation to each matter	Particular interest(s) protected (where applicable)	Ground(s) under section 48(1) for the passing of this resolution	
The public conduct of the part of the meeting would be likely to result in the disclosure of information for which good reason for withholding exists under section 7.	s7(2)(a) - The withholding of the information is necessary to protect the privacy of natural persons, including that of a deceased person.	s48(1)(a) The public conduct of the part of the meeting would be likely to result in the disclosure of information for which good reason for withholding exists under section 7.	

9.3 Motueka Harbour Endowment Fund

10 1110 1010 101 101 101 101 101 101 10			
Reason for passing this resolution in relation to each matter	Particular interest(s) protected (where applicable)	Ground(s) under section 48(1) for the passing of this resolution	
The public conduct of the part of the meeting would be likely to result in the disclosure of information for which good reason for withholding exists under section 7.	s7(2)(h) - The withholding of the information is necessary to enable the local authority to carry out, without prejudice or disadvantage, commercial activities.	s48(1)(a) The public conduct of the part of the meeting would be likely to result in the disclosure of information for which good reason for withholding exists under section 7.	

Public Excluded Page 69

9.4 Forest Manager's Annual Report

Reason for passing this resolution in relation to each matter	Particular interest(s) protected (where applicable)	Ground(s) under section 48(1) for the passing of this resolution
The public conduct of the part of the meeting would be likely to result in the disclosure of information for which good reason for withholding exists under section 7.	s7(2)(h) - The withholding of the information is necessary to enable the local authority to carry out, without prejudice or disadvantage, commercial activities.	s48(1)(a) The public conduct of the part of the meeting would be likely to result in the disclosure of information for which good reason for withholding exists under section 7.

Public Excluded Page 70